





Connecticut Labor Force Data for Affirmative Action Plans









2nd Quarter - 2017



"All of us do not have equal talent, but all of us should have an equal opportunity to develop our talents." John F. Kennedy







Connecticut Data for Affirmative Action Plan 2nd Quarter 2017

Connecticut Data for Affirmative Action Plans provides labor force information for Connecticut and its eight counties. The data presented are designed to meet the requirements of the Office of Federal Contract Compliance Programs (OFCCP) and/or the Connecticut Commission on Human Rights and Opportunities (CHRO) for companies, State agencies, and municipalities that submit an Affirmative Action Plan.

The job seekers listed in the "Characteristics of Job Seekers" tables are Unemployment Insurance claimants plus CTHires registrants in the quarter. The demographics of these job seekers are the basis for the percentages used to estimate the Minority and Women Unemployed shown in "Estimated Minority and Women Unemployed" table.


If you are completing an Affirmative Action Plan for a private company and you require regulations/guidelines to assist you in setting up your plan, please contact the OFCCP at (860) 240-4277.

If you are completing an Affirmative Action Plan for a State agency, municipality, or any political subdivision, and you require regulation guidelines for setting up your plan, please contact the CHRO, Office of Diversity Programs at (860) 541-3400 or visit their contract compliance website at: *http://www.ct.gov/chro/taxonomy/ct_taxonomy.asp?DLN=45583&chroNav=1455851*

To order Equal Employment Opportunity posters at no charge, please contact either the OFCCP or the CHRO at the numbers listed above.

If you need a listing of minority/female owned businesses, visit the Department of Administrative Services, Supplier Diversity Program's website at: *http://www.biznet.ct.gov/DASOpenAccess/SupplierDiversity/SDSearch.aspx*

Acknowledgement: Dana W. Placzek and Todd Bentsen prepared this report for publication.

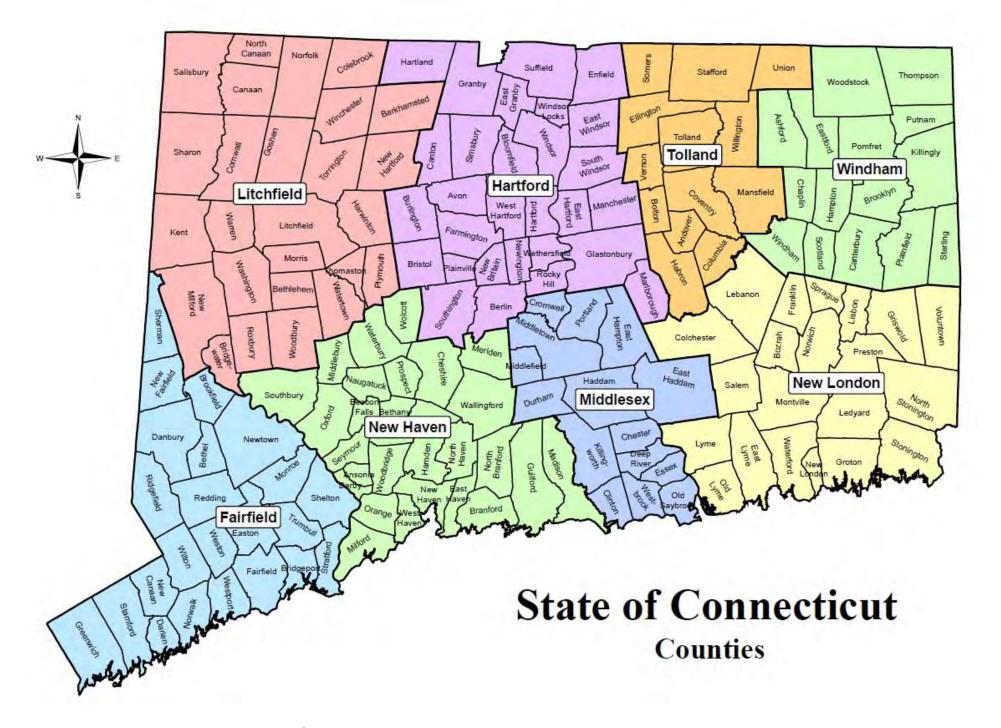


Connecticut Data for Affirmative Action Plans $\sim 2^{nd}$ Quarter 2017

Connecticut Data for Affirmative Action Plan 2nd Quarter 2017

TABLE OF CONTENTS

| Connecticut Map |
|---|
| Estimated Total, Minority and Female Unemployment2 |
| Connecticut Job Seekers by Occupational Group |
| Characteristics of Job Seekers (Statewide and County) |
| CONNECTICUT - STATEWIDE 4-7 |
| Fairfield County |
| Hartford County 12-15 |
| Litchfield County 16-19 |
| Middlesex County 20-22 |
| New Haven County 23-26 |
| New London County 27-30 |
| Tolland County 31-34 |
| Windham County 35-38 |



Estimated Minority and Women Unemployed June 2017

| | | TOTAL | | MING | ORITY UNE | MPLOY | ′ED | | WOMEN | UNEMP | LOYED | |
|-------------------|----------------|------------|---------------|--------|--------------------------|--------|----------|--------|--------------------------|----------|--------|----------|
| LABOR MARKET | Labor Force | Unemployed | Unemp Rate | Total | % of Total Unemployed | Black | Hispanic | Total | % of Total Unemployed | Minority | Black | Hispanic |
| Fairfield County | 498,000 | 24,900 | 5.0% | 12,978 | 52.2% | 6,545 | 5,622 | 12,556 | 50.5% | 6,939 | 3,619 | 2,941 |
| Hartford County | 487,200 | 25,900 | 5.3% | 14,334 | 55.4% | 7,037 | 6,548 | 12,995 | 50.2% | 7,609 | 3,765 | 3,526 |
| Litchfield County | 107,900 | 4,800 | 4.5% | 687 | 14.2% | 213 | 405 | 2,162 | 44.6% | 305 | 83 | 195 |
| Middlesex County | 95,200 | 4,300 | 4.5% | 1,038 | 24.1% | 463 | 450 | 2,115 | 49.1% | 497 | 238 | 201 |
| New Haven County | 471,600 | 26,200 | 5.6% | 14,938 | 57.0% | 7,896 | 6,454 | 13,014 | 49.7% | 7,819 | 4,140 | 3,391 |
| New London County | 141,400 | 7,000 | 4.9% | 2,422 | 34.6% | 1,088 | 1,116 | 3,437 | 49.2% | 1,235 | 528 | 597 |
| Tolland County | 87,900 | 3,900 | 4.5% | 548 | 13.9% | 214 | 237 | 1,853 | 47.0% | 276 | 119 | 113 |
| Windham County | 65,600 | 3,600 | 5.5% | 1,185 | 33.0% | 167 | 970 | 1,736 | 48.4% | 571 | 70 | 489 |
| STATE TOTAL | 1,954,900 | 100,600 | 5.1% | 47,905 | 47.6% | 23,207 | 22,086 | 49,782 | 49.5% | 25,045 | 12,251 | 11,604 |

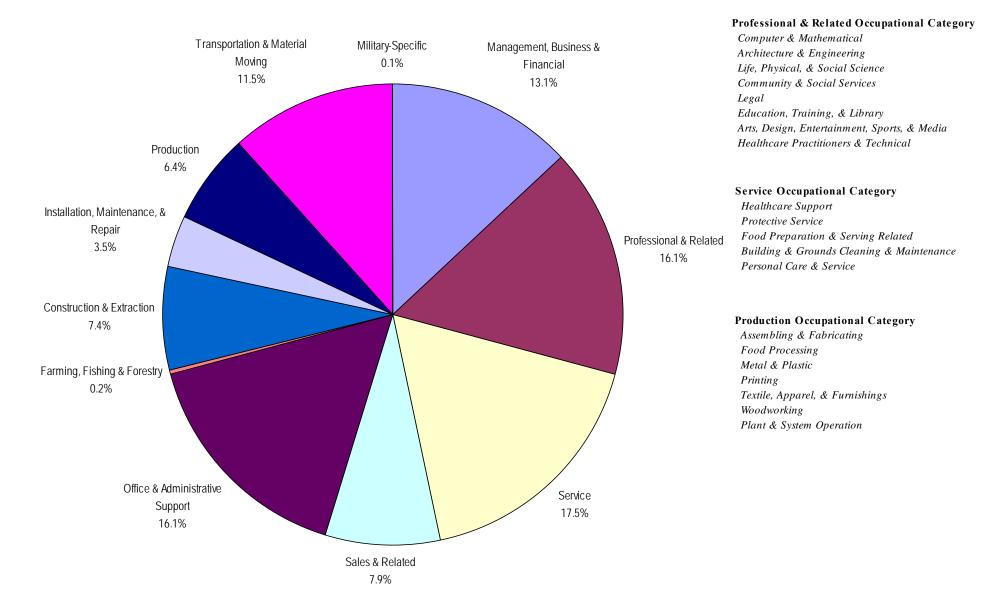
NOTE: State totals may not agree with the sum of the counties because they are estimated independently.

NOTE: Total Minority is defined as Black + Hispanic + Other races (Asian/Pacific Islander and Native American/Alaskan Native).

SOURCE: Connecticut Department of Labor, Office of Research

Connecticut Job Seekers by Major Occupational Category

2nd Quarter 2017



| Characteristics of Job Seekers | | | | | | | | State o | of Connec | ticut | | |
|---|-------------|----------------------|---------------|-----------------|---------------|-----------------|---------------|-----------------|------------------|--------------------|---------------|-----------------|
| Occupation | SOC Code | Total Job Seekers | Total Male | Total Female | White Male | White Female | Black Male | Black Female | Hispanic Male | Hispanic Female | Other Male | Other Female |
| Total - All Occupations | 00 | 57,734 | 29,142 | 28,563 | 16,026 | 14,193 | 6,286 | 7,029 | 6,014 | 6,658 | 816 | 683 |
| Management Occupations | 11 | 4,445 | 2,314 | 2,127 | 1,763 | 1,468 | 245 | 324 | 234 | 293 | 72 | 42 |
| Top Executives | 11.10 | 329 | 221 | 107 | 161 | 67 | 31 | 20 | 24 | 17 | 5 | 3 |
| Advertising, Marketing, Promotions, Public Rel. Occupations | 11.20 | 862 | 495 | 366 | 416 | 293 | 36 | 28 | 33 | 40 | 10 | 5 |
| Operations Specialties Managers | 11.30 | 1,166 | 508 | 657 | 389 | 443 | 51 | 105 | 45 | 93 | 23 | 16 |
| Other Management Occupations | 11.90 | 2,073 | 1,081 | 991 | 791 | 662 | 125 | 170 | 131 | 141 | 34 | 18 |
| Business & Financial Operations Occupations | 13 | 2,073 | 1,005 | 1,068 | 712 | 721 | 125 | 189 | 103 | 107 | 65 | 51 |
| Business Operations Specialists | 13.10 | 920 | 442 | 478 | 291 | 321 | 70 | 93 | 63 | 51 | 18 | 13 |
| Financial Specialists | 13.20 | 1,149 | 561 | 588 | 419 | 399 | 55 | 96 | 40 | 56 | 47 | 37 |
| Computer & Mathematical Occupations | 15 | 1,495 | 1,097 | 398 | 733 | 236 | 142 | 77 | 128 | 47 | 94 | 38 |
| Computer Specialists | 15.10 | 1,448 | 1,074 | 374 | 715 | 224 | 138 | 74 | 128 | 42 | 93 | 34 |
| Mathematical Scientists | 15.20 | 46 | 23 | 23 | 18 | 12 | 4 | 3 | 0 | 4 | 1 | 4 |
| Architecture & Engineering Occupations | 17 | 1,067 | 889 | 177 | 611 | 110 | 107 | 17 | 120 | 41 | 51 | 9 |
| Architects, Surveyors, & Cartographers | 17.10 | 40 | 30 | 10 | 23 | 6 | 2 | 2 | 5 | 2 | 0 | 0 |
| Engineers | 17.20 | 460 | 403 | 57 | 290 | 38 | 47 | 5 | 27 | 10 | 39 | 4 |
| Drafters, Engineering, & Mapping Technicians | 17.30 | 567 | 456 | 110 | 298 | 66 | 58 | 10 | 88 | 29 | 12 | 5 |
| Life, Physical, & Social Science Occupations | 19 | 440 | 230 | 210 | 158 | 132 | 24 | 27 | 23 | 25 | 25 | 26 |
| Life Scientists | 19.10 | 96 | 51 | 45 | 39 | 32 | 2 | 2 | 5 | 2 | 5 | 9 |
| Physical Scientists | 19.20 | 81 | 53 | 28 | 40 | 19 | 2 | 2 | 2 | 2 | 9 | 5 |
| Social Scientists & Related Workers | 19.30 | 60 | 23 | 37 | 10 | 21 | 5 | 9 | 6 | 5 | 2 | 2 |
| Life, Physical, & Social Science Technicians | 19.40 | 200 | 101 | 99 | 68 | 59 | 14 | 14 | 10 | 16 | 9 | 10 |
| Community & Social Services Occupations | 21 | 1,118 | 312 | 806 | 135 | 332 | 116 | 280 | 52 | 182 | 9 | 12 |
| Counselors, Social Workers, Other Cmmty./Soc. Svcs. Workers | 21.10 | 1,087 | 300 | 787 | 129 | 321 | 112 | 278 | 50 | 176 | 9 | 12 |
| Religious Workers | 21.20 | 28 | 10 | 18 | 5 | 11 | 4 | 1 | 1 | 6 | 0 | 0 |
| Legal Occupations | 23 | 279 | 77 | 202 | 59 | 139 | 7 | 31 | 9 | 27 | 2 | 5 |
| Lawyers, Judges, & Related Workers | 23.10 | 95 | 47 | 48 | 37 | 31 | 5 | 11 | 5 | 3 | 0 | 3 |
| Legal Support Workers | 23.20 | 184 | 30 | 154 | 22 | 108 | 2 | 20 | 4 | 24 | 2 | 2 |
| Education, Training, & Library Occupations | 25 | 1,203 | 297 | 905 | 183 | 532 | 64 | 200 | 42 | 149 | 8 | 24 |
| Postsecondary Teachers | 25.10 | 135 | 47 | 87 | 31 | 48 | 6 | 18 | 9 | 18 | 1 | 3 |
| Primary, Secondary & Special Education Teachers | 25.20 | 220 | 49 | 171 | 23 | 113 | 13 | 31 | 10 | 23 | 3 | 4 |
| Other Teachers & Instructors | 25.30 | 432 | 127 | 305 | 97 | 215 | 17 | 52 | 11 | 27 | 2 | 11 |
| Librarians, Curators, & Archivists | 25.40 | 29 | 12 | 17 | 9 | 14 | 1 | 1 | 1 | 2 | 1 | 0 |
| Other Education, Training, & Library Occupations | 25.90 | 380 | 60 | 320 | 23 | 140 | 25 | 97 | 11 | 77 | 1 | 6 |

| Characteristics of Job Seekers | | | | | | | | State o | of Connect | ticut | | |
|---|-------------|----------------------|---------------|-----------------|---------------|-----------------|---------------|-----------------|------------------|--------------------|---------------|----------------|
| Occupation | SOC Code | Total Job Seekers | Total Male | Total Female | White Male | White Female | Black Male | Black Female | Hispanic Male | Hispanic Female | Other Male | Other Femal |
| rts, Design, Entertainment, Sports, & Media Occupations | 27 | 965 | 530 | 435 | 374 | 326 | 72 | 49 | 68 | 50 | 16 | 10 |
| Art & Design Workers | 27.10 | 329 | 162 | 167 | 113 | 139 | 19 | 9 | 27 | 17 | 3 | 2 |
| Entertainers & Performers, Sports & Related Workers | 27.20 | 306 | 176 | 130 | 115 | 78 | 32 | 26 | 21 | 23 | 8 | 3 |
| Media & Communication Workers | 27.30 | 221 | 114 | 107 | 90 | 88 | 11 | 7 | 11 | 7 | 2 | 5 |
| Media & Communication Equipment Workers | 27.40 | 103 | 73 | 30 | 52 | 21 | 10 | 6 | 9 | 3 | 2 | С |
| ealthcare Practitioners & Technical Occupations | 29 | 1,478 | 271 | 1,206 | 155 | 710 | 59 | 266 | 47 | 206 | 10 | 24 |
| Health Diagnosing & Treating Practitioners | 29.10 | 589 | 97 | 492 | 54 | 336 | 16 | 78 | 21 | 67 | 6 | 11 |
| Health Technologists & Technicians | 29.20 | 786 | 143 | 642 | 84 | 336 | 33 | 164 | 23 | 130 | 3 | 12 |
| Other Healthcare Practitioners & Technical Occupations | 29.90 | 102 | 31 | 71 | 17 | 38 | 10 | 24 | 3 | 8 | 1 | 1 |
| ealthcare Support Occupations | 31 | 2,853 | 275 | 2,578 | 89 | 843 | 130 | 1,057 | 53 | 636 | 3 | 42 |
| Nursing, Psychiatric, & Home Health Aides | 31.10 | 1,807 | 158 | 1,649 | 43 | 432 | 82 | 821 | 32 | 369 | 1 | 2 |
| Occupational & Physical Therapist Assistants & Aides | 31.20 | 51 | 12 | 39 | 5 | 27 | 4 | 8 | 3 | 4 | 0 | (|
| Other Healthcare Support Occupations | 31.90 | 975 | 102 | 873 | 40 | 378 | 42 | 227 | 18 | 253 | 2 | 15 |
| otective Service Occupations | 33 | 688 | 479 | 208 | 229 | 91 | 150 | 68 | 95 | 46 | 5 | 3 |
| First-Line Supervisors/Mgrs. of Protective Service Workers | 33.10 | 5 | 3 | 2 | 2 | 0 | 0 | 1 | 1 | 1 | 0 | (|
| Fire Fighting & Prevention Workers | 33.20 | 19 | 18 | 1 | 9 | 0 | 5 | 0 | 4 | 1 | 0 | (|
| Law Enforcement Workers | 33.30 | 109 | 91 | 18 | 52 | 6 | 17 | 7 | 21 | 5 | 1 | (|
| Other Protective Service Workers | 33.90 | 552 | 365 | 186 | 166 | 85 | 127 | 59 | 68 | 39 | 4 | 3 |
| ood Preparation & Serving Related Occupations | 35 | 3,010 | 1,461 | 1,549 | 564 | 895 | 481 | 303 | 383 | 308 | 33 | 43 |
| Supervisors of Food Preparation & Serving Workers | 35.10 | 314 | 221 | 93 | 132 | 52 | 49 | 15 | 35 | 20 | 5 | 6 |
| Cooks & Food Preparation Workers | 35.20 | 1,161 | 678 | 483 | 223 | 247 | 256 | 118 | 185 | 103 | 14 | 15 |
| Food & Beverage Serving Workers | 35.30 | 923 | 261 | 662 | 116 | 429 | 74 | 103 | 64 | 116 | 7 | 14 |
| Other Food Preparation & Serving Related Workers | 35.90 | 603 | 295 | 308 | 90 | 166 | 101 | 67 | 98 | 67 | 6 | 8 |
| uilding & Grounds Cleaning & Maintenance Occupations | 37 | 1,099 | 765 | 332 | 338 | 129 | 154 | 74 | 267 | 124 | 6 | Ę |
| Supervisors of Bldg./Grounds Cleaning & Maintenance Workers | 37.10 | 60 | 48 | 12 | 27 | 7 | 5 | 2 | 16 | 3 | 0 | (|
| Building Cleaning & Pest Control Workers | 37.20 | 581 | 296 | 285 | 89 | 101 | 93 | 66 | 111 | 113 | 3 | Į |
| Grounds Maintenance Workers | 37.30 | 449 | 417 | 30 | 220 | 20 | 56 | 6 | 138 | 4 | 3 | C |
| ersonal Care & Service Occupations | 39 | 1,081 | 240 | 840 | 83 | 343 | 81 | 246 | 61 | 230 | 15 | 21 |
| Supervisors of Personal Care & Service Workers | 39.10 | 12 | 4 | 8 | 2 | 4 | 0 | 3 | 1 | 1 | 1 | (|
| Animal Care & Service Workers | 39.20 | 30 | 9 | 21 | 6 | 17 | 2 | 0 | 1 | 3 | 0 | - |
| Entertainment Attendants & Related Workers | 39.30 | 89 | 55 | 34 | 28 | 15 | 8 | 3 | 12 | 10 | 7 | |
| Funeral Service Workers | 39.40 | 7 | 5 | 2 | 2 | 2 | 2 | 0 | 1 | 0 | 0 | (|
| Personal Appearance Workers | 39.50 | 124 | 27 | 96 | 5 | 50 | 6 | 15 | 14 | 28 | 2 | : |
| Transportation, Tourism, & Lodging Attendants | 39.60 | 19 | 11 | 8 | 2 | 2 | 5 | 3 | 4 | 3 | 0 | (|
| Other Personal Care & Service Workers | 39.90 | 784 | 121 | 663 | 34 | 251 | 55 | 221 | 27 | 180 | 5 | 11 |

| Characteristics of Job Seekers | | | | | | | | State o | of Connect | ticut | | |
|---|-------------|----------------------|---------------|-----------------|---------------|-----------------|---------------|-----------------|------------------|--------------------|---------------|-----------------|
| Occupation | SOC Code | Total Job Seekers | Total Male | Total Female | White Male | White Female | Black Male | Black Female | Hispanic Male | Hispanic Female | Other Male | Other Female |
| Sales & Related Occupations | 41 | 3,958 | 1,711 | 2,245 | 1,082 | 999 | 308 | 575 | 263 | 623 | 58 | 48 |
| Supervisors of Sales Workers | 41.10 | 215 | 113 | 102 | 70 | 58 | 20 | 21 | 18 | 21 | 5 | 2 |
| Retail Sales Workers | 41.20 | 2,308 | 700 | 1,606 | 326 | 607 | 176 | 463 | 166 | 505 | 32 | 31 |
| Sales Representatives, Services | 41.30 | 769 | 479 | 290 | 364 | 179 | 65 | 50 | 42 | 53 | 8 | 8 |
| Sales Representatives, Wholesale & Manufacturing | 41.40 | 337 | 235 | 102 | 183 | 72 | 27 | 11 | 18 | 16 | 7 | 3 |
| Other Sales & Related Workers | 41.90 | 314 | 179 | 135 | 137 | 79 | 20 | 28 | 17 | 24 | 5 | 4 |
| Office & Administrative Support Occupations | 43 | 8,032 | 2,320 | 5,710 | 994 | 3,101 | 728 | 1,360 | 543 | 1,140 | 55 | 109 |
| Supervisors of Office & Administrative Support Workers | 43.10 | 119 | 25 | 94 | 9 | 58 | 8 | 16 | 7 | 19 | 1 | 1 |
| Communications Equipment Operators | 43.20 | 17 | 5 | 12 | 2 | 7 | 1 | 1 | 2 | 4 | 0 | 0 |
| Financial Clerks | 43.30 | 681 | 125 | 556 | 69 | 354 | 35 | 101 | 13 | 84 | 8 | 17 |
| Information & Record Clerks | 43.40 | 2,971 | 703 | 2,267 | 335 | 1,014 | 205 | 696 | 144 | 526 | 19 | 31 |
| Material Recording, Scheduling, Dispatch/Distribution Workers | 43.50 | 1,588 | 1,170 | 417 | 423 | 176 | 414 | 113 | 317 | 121 | 16 | 7 |
| Secretaries & Administrative Assistants | 43.60 | 1,282 | 57 | 1,225 | 30 | 786 | 9 | 216 | 18 | 196 | 0 | 27 |
| Other Office & Administrative Support Workers | 43.90 | 1,352 | 229 | 1,123 | 123 | 695 | 54 | 216 | 41 | 186 | 11 | 26 |
| Farming, Fishing, & Forestry Occupations | 45 | 94 | 64 | 30 | 31 | 19 | 4 | 0 | 29 | 11 | 0 | 0 |
| Supervisors of Farming, Fishing, & Forestry Workers | 45.10 | 5 | 3 | 2 | 2 | 2 | 1 | 0 | 0 | 0 | 0 | 0 |
| Agricultural Workers | 45.20 | 77 | 50 | 27 | 23 | 16 | 3 | 0 | 24 | 11 | 0 | 0 |
| Fishing & Hunting Workers | 45.30 | 5 | 5 | 0 | 2 | 0 | 0 | 0 | 3 | 0 | 0 | 0 |
| Forest, Conservation, & Logging Workers | 45.40 | 7 | 6 | 1 | 4 | 1 | 0 | 0 | 2 | 0 | 0 | 0 |
| Construction & Extraction Occupations | 47 | 3,692 | 3,535 | 155 | 2,312 | 71 | 531 | 32 | 655 | 47 | 37 | 5 |
| Supervisors of Construction & Extraction Workers | 47.10 | 53 | 52 | 1 | 40 | 1 | 4 | 0 | 6 | 0 | 2 | 0 |
| Construction Trades Workers | 47.20 | 2,767 | 2,648 | 118 | 1,756 | 55 | 388 | 23 | 482 | 36 | 22 | 4 |
| Helpers, Construction Trades | 47.30 | 420 | 404 | 16 | 244 | 9 | 55 | 5 | 102 | 2 | 3 | 0 |
| Other Construction & Related Workers | 47.40 | 417 | 400 | 16 | 253 | 5 | 76 | 4 | 61 | 7 | 10 | 0 |
| Extraction Workers | 47.50 | 34 | 30 | 4 | 19 | 1 | 8 | 0 | 3 | 2 | 0 | 1 |
| Installation, Maintenance, & Repair Occupations | 49 | 1,768 | 1,671 | 95 | 954 | 30 | 279 | 19 | 414 | 44 | 24 | 2 |
| Supervisors of Installation, Maintenance, & Repair Workers | 49.10 | 20 | 20 | 0 | 17 | 0 | 1 | 0 | 2 | 0 | 0 | 0 |
| Electrical & Electronic Equipment Mechanics, Installers | 49.20 | 166 | 155 | 10 | 85 | 4 | 32 | 5 | 34 | 0 | 4 | 1 |
| Vehicle & Mobile Equipment Mechanics, Installers, Repairers | 49.30 | 503 | 486 | 16 | 291 | 7 | 63 | 3 | 124 | 6 | 8 | 0 |
| Other Installation, Maintenance & Repair Occupations | 49.90 | 1,069 | 1,004 | 65 | 559 | 19 | 181 | 11 | 252 | 34 | 12 | 1 |

| Characteristics of Job Seekers | | | | | | | | State o | of Connect | ticut | | |
|--|-------------|----------------------|---------------|-----------------|---------------|-----------------|---------------|-----------------|------------------|--------------------|---------------|----------------|
| Occupation | SOC Code | Total Job Seekers | Total Male | Total Female | White Male | White Female | Black Male | Black Female | Hispanic Male | Hispanic Female | Other Male | Other Femal |
| Production Occupations | 51 | 3,201 | 2,243 | 954 | 1,171 | 328 | 374 | 131 | 608 | 432 | 90 | 63 |
| Supervisors of Production Workers | 51.10 | 74 | 62 | 12 | 38 | 5 | 6 | 2 | 17 | 5 | 1 | 0 |
| Assemblers & Fabricators | 51.20 | 569 | 268 | 301 | 120 | 73 | 46 | 33 | 88 | 164 | 14 | 31 |
| Food Processing Workers | 51.30 | 147 | 83 | 64 | 36 | 25 | 27 | 16 | 20 | 22 | 0 | 1 |
| Metal Workers & Plastic Workers | 51.40 | 1,200 | 1,043 | 154 | 616 | 62 | 140 | 16 | 240 | 67 | 47 | 9 |
| Printing Workers | 51.50 | 93 | 72 | 21 | 56 | 11 | 8 | 3 | 6 | 7 | 2 | 0 |
| Textile, Apparel, & Furnishings Workers | 51.60 | 124 | 43 | 81 | 9 | 26 | 10 | 15 | 22 | 34 | 2 | 6 |
| Woodworkers | 51.70 | 68 | 64 | 4 | 46 | 2 | 6 | 2 | 11 | 0 | 1 | 0 |
| Plant & System Operators | 51.80 | 49 | 45 | 4 | 31 | 3 | 6 | 0 | 8 | 1 | 0 | 0 |
| Other Production Occupations | 51.90 | 865 | 556 | 308 | 217 | 119 | 124 | 43 | 193 | 130 | 22 | 16 |
| Transportation & Material Moving Occupations | 53 | 5,738 | 3,629 | 2,105 | 1,598 | 941 | 1,020 | 412 | 948 | 729 | 63 | 23 |
| Supervisors of Transportation & Material Moving Workers | 53.10 | 35 | 29 | 6 | 14 | 4 | 8 | 1 | 6 | 1 | 1 | 0 |
| Air Transportation Workers | 53.20 | 12 | 3 | 9 | 1 | 7 | 2 | 1 | 0 | 1 | 0 | 0 |
| Motor Vehicle Operators | 53.30 | 3,548 | 2,003 | 1,543 | 985 | 765 | 492 | 286 | 487 | 486 | 39 | 6 |
| Rail Transportation Workers | 53.40 | 13 | 11 | 2 | 5 | 0 | 4 | 1 | 2 | 1 | 0 | 0 |
| Water Transportation Workers | 53.50 | 16 | 15 | 1 | 13 | 0 | 0 | 1 | 2 | 0 | 0 | 0 |
| Other Transportation Workers | 53.60 | 368 | 224 | 144 | 106 | 62 | 66 | 48 | 47 | 34 | 5 | 0 |
| Material Moving Workers | 53.70 | 1,693 | 1,310 | 381 | 462 | 99 | 439 | 73 | 392 | 193 | 17 | 16 |
| Other Transportation & Material Moving Occupations | 53.90 | 2 | 1 | 1 | 0 | 0 | 1 | 0 | 0 | 0 | 0 | 1 |
| Military Specific Occupations | 55 | 60 | 46 | 14 | 28 | 7 | 7 | 2 | 8 | 5 | 3 | 0 |
| Military Officer Special & Tactical Operations Leaders/Mgrs. | 55.10 | 7 | 4 | 3 | 4 | 1 | 0 | 1 | 0 | 1 | 0 | 0 |
| First-Line Enlisted Military Supervisors/Managers | 55.20 | 6 | 5 | 1 | 1 | 0 | 3 | 0 | 1 | 1 | 0 | 0 |
| Military Enlisted Tactical Operations & Air/Weapon | 55.30 | 44 | 36 | 8 | 22 | 5 | 4 | 0 | 7 | 3 | 3 | 0 |
| Unknown/Unclassifiable Occupations | 99 | 7,897 | 3,681 | 4,214 | 1,670 | 1,690 | 1,078 | 1,290 | 861 | 1,156 | 72 | 78 |
| Unknown/Unclassifiable Occupations | 99.90 | 7,897 | 3,681 | 4,214 | 1,670 | 1,690 | 1,078 | 1,290 | 861 | 1,156 | 72 | 78 |

| Characteristics of Job Seekers | | | | | | | | Fairf | field Cour | nty | | |
|---|-------------|----------------------|---------------|-----------------|---------------|-----------------|---------------|-----------------|------------------|--------------------|---------------|----------------|
| Occupation | SOC Code | Total Job Seekers | Total Male | Total Female | White Male | White Female | Black Male | Black Female | Hispanic Male | Hispanic Female | Other Male | Other Femal |
| Total - All Occupations | 00 | 9,538 | 4,721 | 4,815 | 2,405 | 2,154 | 1,122 | 1,388 | 1,028 | 1,128 | 166 | 145 |
| Management Occupations | 11 | 1,141 | 591 | 550 | 455 | 376 | 61 | 85 | 54 | 78 | 21 | 11 |
| Top Executives | 11.10 | 72 | 46 | 26 | 36 | 14 | 6 | 6 | 3 | 6 | 1 | 0 |
| Advertising, Marketing, Promotions, Public Rel. Occupations | 11.20 | 319 | 175 | 144 | 148 | 113 | 14 | 13 | 11 | 16 | 2 | 2 |
| Operations Specialties Managers | 11.30 | 306 | 131 | 175 | 98 | 119 | 12 | 27 | 14 | 25 | 7 | 4 |
| Other Management Occupations | 11.90 | 440 | 237 | 203 | 171 | 129 | 29 | 39 | 26 | 30 | 11 | 5 |
| Business & Financial Operations Occupations | 13 | 574 | 305 | 269 | 217 | 178 | 28 | 45 | 30 | 27 | 30 | 19 |
| Business Operations Specialists | 13.10 | 233 | 119 | 114 | 82 | 79 | 14 | 21 | 18 | 9 | 5 | 5 |
| Financial Specialists | 13.20 | 341 | 186 | 155 | 135 | 99 | 14 | 24 | 12 | 18 | 25 | 14 |
| computer & Mathematical Occupations | 15 | 395 | 283 | 112 | 172 | 51 | 50 | 28 | 37 | 18 | 24 | 15 |
| Computer Specialists | 15.10 | 385 | 280 | 105 | 170 | 47 | 49 | 27 | 37 | 17 | 24 | 14 |
| Mathematical Scientists | 15.20 | 10 | 3 | 7 | 2 | 4 | 1 | 1 | 0 | 1 | 0 | 1 |
| rchitecture & Engineering Occupations | 17 | 121 | 107 | 14 | 76 | 5 | 13 | 1 | 12 | 8 | 6 | C |
| Architects, Surveyors, & Cartographers | 17.10 | 8 | 6 | 2 | 4 | 1 | 1 | 1 | 1 | 0 | 0 | C |
| Engineers | 17.20 | 57 | 51 | 6 | 39 | 3 | 5 | 0 | 4 | 3 | 3 | C |
| Drafters, Engineering, & Mapping Technicians | 17.30 | 56 | 50 | 6 | 33 | 1 | 7 | 0 | 7 | 5 | 3 | 0 |
| ife, Physical, & Social Science Occupations | 19 | 72 | 44 | 28 | 26 | 13 | 4 | 7 | 4 | 5 | 10 | 3 |
| Life Scientists | 19.10 | 19 | 12 | 7 | 7 | 5 | 1 | 1 | 1 | 0 | 3 | 1 |
| Physical Scientists | 19.20 | 20 | 14 | 6 | 8 | 2 | 0 | 1 | 1 | 1 | 5 | 2 |
| Social Scientists & Related Workers | 19.30 | 8 | 5 | 3 | 3 | 2 | 1 | 1 | 1 | 0 | 0 | C |
| Life, Physical, & Social Science Technicians | 19.40 | 24 | 12 | 12 | 8 | 4 | 1 | 4 | 1 | 4 | 2 | 0 |
| ommunity & Social Services Occupations | 21 | 131 | 42 | 89 | 18 | 23 | 14 | 43 | 7 | 20 | 3 | 3 |
| Counselors, Social Workers, Other Cmmty./Soc. Svcs. Workers | 21.10 | 126 | 40 | 86 | 17 | 21 | 13 | 43 | 7 | 19 | 3 | 3 |
| Religious Workers | 21.20 | 5 | 2 | 3 | 1 | 2 | 1 | 0 | 0 | 1 | 0 | С |
| egal Occupations | 23 | 72 | 19 | 53 | 18 | 32 | 0 | 10 | 1 | 9 | 0 | 2 |
| Lawyers, Judges, & Related Workers | 23.10 | 28 | 14 | 14 | 13 | 8 | 0 | 2 | 1 | 2 | 0 | 2 |
| Legal Support Workers | 23.20 | 44 | 5 | 39 | 5 | 24 | 0 | 8 | 0 | 7 | 0 | 0 |
| ducation, Training, & Library Occupations | 25 | 233 | 54 | 179 | 30 | 91 | 15 | 54 | 7 | 27 | 2 | 7 |
| Postsecondary Teachers | 25.10 | 19 | 9 | 10 | 5 | 4 | 3 | 2 | 1 | 2 | 0 | 2 |
| Primary, Secondary & Special Education Teachers | 25.20 | 48 | 12 | 36 | 5 | 21 | 5 | 8 | 1 | 5 | 1 | 2 |
| Other Teachers & Instructors | 25.30 | 92 | 26 | 66 | 19 | 45 | 3 | 16 | 3 | 3 | 1 | 2 |
| Librarians, Curators, & Archivists | 25.40 | 3 | 0 | 3 | 0 | 2 | 0 | 0 | 0 | 1 | 0 | C |
| Other Education, Training, & Library Occupations | 25.90 | 70 | 6 | 64 | 1 | 19 | 3 | 28 | 2 | 16 | 0 | 1 |

| Characteristics of Job Seekers | | | | | | | | Fairf | field Cour | nty | | |
|---|-------------|----------------------|---------------|-----------------|---------------|-----------------|---------------|-----------------|------------------|--------------------|---------------|----------------|
| Occupation | SOC Code | Total Job Seekers | Total Male | Total Female | White Male | White Female | Black Male | Black Female | Hispanic Male | Hispanic Female | Other Male | Other Femal |
| rts, Design, Entertainment, Sports, & Media Occupations | 27 | 270 | 149 | 121 | 109 | 88 | 20 | 16 | 15 | 14 | 5 | 3 |
| Art & Design Workers | 27.10 | 85 | 40 | 45 | 29 | 32 | 7 | 6 | 4 | 5 | 0 | 2 |
| Entertainers & Performers, Sports & Related Workers | 27.20 | 95 | 56 | 39 | 40 | 26 | 7 | 7 | 6 | 6 | 3 | 0 |
| Media & Communication Workers | 27.30 | 60 | 29 | 31 | 25 | 27 | 2 | 1 | 2 | 2 | 0 | 1 |
| Media & Communication Equipment Workers | 27.40 | 28 | 22 | 6 | 14 | 3 | 4 | 2 | 3 | 1 | 1 | 0 |
| ealthcare Practitioners & Technical Occupations | 29 | 255 | 49 | 206 | 26 | 112 | 12 | 47 | 9 | 40 | 2 | 7 |
| Health Diagnosing & Treating Practitioners | 29.10 | 95 | 15 | 80 | 11 | 51 | 1 | 13 | 2 | 11 | 1 | 5 |
| Health Technologists & Technicians | 29.20 | 140 | 28 | 112 | 12 | 53 | 10 | 30 | 5 | 28 | 1 | 1 |
| Other Healthcare Practitioners & Technical Occupations | 29.90 | 20 | 6 | 14 | 3 | 8 | 1 | 4 | 2 | 1 | 0 | 1 |
| ealthcare Support Occupations | 31 | 481 | 39 | 442 | 11 | 74 | 21 | 246 | 6 | 119 | 1 | 3 |
| Nursing, Psychiatric, & Home Health Aides | 31.10 | 318 | 16 | 302 | 2 | 35 | 11 | 198 | 3 | 66 | 0 | 3 |
| Occupational & Physical Therapist Assistants & Aides | 31.20 | 9 | 1 | 8 | 1 | 6 | 0 | 1 | 0 | 1 | 0 | 0 |
| Other Healthcare Support Occupations | 31.90 | 148 | 21 | 127 | 8 | 32 | 9 | 47 | 3 | 48 | 1 | 0 |
| rotective Service Occupations | 33 | 163 | 117 | 46 | 45 | 19 | 49 | 20 | 23 | 7 | 0 | 0 |
| Fire Fighting & Prevention Workers | 33.20 | 2 | 2 | 0 | 1 | 0 | 1 | 0 | 0 | 0 | 0 | 0 |
| Law Enforcement Workers | 33.30 | 22 | 19 | 3 | 9 | 1 | 5 | 1 | 5 | 1 | 0 | 0 |
| Other Protective Service Workers | 33.90 | 139 | 96 | 43 | 35 | 18 | 43 | 19 | 18 | 6 | 0 | 0 |
| ood Preparation & Serving Related Occupations | 35 | 533 | 234 | 299 | 57 | 161 | 83 | 60 | 90 | 73 | 4 | 5 |
| Supervisors of Food Preparation & Serving Workers | 35.10 | 53 | 38 | 15 | 19 | 8 | 6 | 0 | 12 | 6 | 1 | 1 |
| Cooks & Food Preparation Workers | 35.20 | 194 | 95 | 99 | 15 | 43 | 39 | 27 | 39 | 27 | 2 | 2 |
| Food & Beverage Serving Workers | 35.30 | 161 | 50 | 111 | 16 | 71 | 17 | 17 | 16 | 22 | 1 | 1 |
| Other Food Preparation & Serving Related Workers | 35.90 | 123 | 50 | 73 | 7 | 39 | 21 | 16 | 22 | 17 | 0 | 1 |
| uilding & Grounds Cleaning & Maintenance Occupations | 37 | 184 | 150 | 34 | 49 | 6 | 36 | 7 | 64 | 20 | 1 | 1 |
| Supervisors of Bldg./Grounds Cleaning & Maintenance Workers | 37.10 | 13 | 12 | 1 | 5 | 0 | 2 | 1 | 5 | 0 | 0 | 0 |
| Building Cleaning & Pest Control Workers | 37.20 | 83 | 52 | 31 | 9 | 6 | 21 | 6 | 22 | 18 | 0 | 1 |
| Grounds Maintenance Workers | 37.30 | 83 | 83 | 0 | 34 | 0 | 13 | 0 | 35 | 0 | 1 | 0 |
| ersonal Care & Service Occupations | 39 | 149 | 36 | 113 | 12 | 38 | 15 | 35 | 9 | 36 | 0 | 4 |
| Supervisors of Personal Care & Service Workers | 39.10 | 1 | 0 | 1 | 0 | 0 | 0 | 0 | 0 | 1 | 0 | 0 |
| Animal Care & Service Workers | 39.20 | 3 | 2 | 1 | 1 | 1 | 0 | 0 | 1 | 0 | 0 | 0 |
| Entertainment Attendants & Related Workers | 39.30 | 9 | 7 | 2 | 4 | 2 | 2 | 0 | 1 | 0 | 0 | C |
| Funeral Service Workers | 39.40 | 1 | 0 | 1 | 0 | 1 | 0 | 0 | 0 | 0 | 0 | (|
| Personal Appearance Workers | 39.50 | 20 | 7 | 13 | 2 | 8 | 2 | 1 | 3 | 4 | 0 | (|
| Transportation, Tourism, & Lodging Attendants | 39.60 | 7 | 5 | 2 | 0 | 0 | 3 | 2 | 2 | 0 | 0 | C |
| Other Personal Care & Service Workers | 39.90 | 104 | 13 | 91 | 3 | 25 | 8 | 32 | 2 | 30 | 0 | Δ |

| haracteristics of Job Seekers | | | | | | | | Fairf | ield Coun | ity | | |
|---|-------------|----------------------|---------------|-----------------|---------------|-----------------|---------------|-----------------|------------------|--------------------|---------------|--------------|
| Occupation | SOC Code | Total Job Seekers | Total Male | Total Female | White Male | White Female | Black Male | Black Female | Hispanic Male | Hispanic Female | Other Male | Othe Fema |
| les & Related Occupations | 41 | 760 | 366 | 394 | 234 | 137 | 72 | 136 | 48 | 114 | 12 | |
| Supervisors of Sales Workers | 41.10 | 43 | 22 | 21 | 10 | 8 | 6 | 6 | 4 | 7 | 2 | |
| Retail Sales Workers | 41.20 | 373 | 124 | 249 | 49 | 61 | 39 | 101 | 30 | 82 | 6 | |
| Sales Representatives, Services | 41.30 | 192 | 119 | 73 | 93 | 38 | 15 | 20 | 9 | 14 | 2 | |
| Sales Representatives, Wholesale & Manufacturing | 41.40 | 79 | 58 | 21 | 46 | 14 | 9 | 3 | 3 | 4 | 0 | |
| Other Sales & Related Workers | 41.90 | 70 | 42 | 28 | 36 | 15 | 3 | 6 | 1 | 6 | 2 | |
| fice & Administrative Support Occupations | 43 | 1,409 | 350 | 1,059 | 119 | 480 | 123 | 308 | 101 | 244 | 7 | 2 |
| Supervisors of Office & Administrative Support Workers | 43.10 | 26 | 5 | 21 | 2 | 11 | 3 | 5 | 0 | 5 | 0 | |
| Communications Equipment Operators | 43.20 | 3 | 1 | 2 | 0 | 0 | 0 | 0 | 1 | 2 | 0 | |
| Financial Clerks | 43.30 | 132 | 27 | 105 | 13 | 55 | 8 | 31 | 6 | 15 | 0 | |
| nformation & Record Clerks | 43.40 | 568 | 145 | 423 | 51 | 126 | 47 | 162 | 43 | 128 | 4 | |
| Material Recording, Scheduling, Dispatch/Distribution Workers | 43.50 | 164 | 115 | 49 | 27 | 10 | 52 | 22 | 34 | 16 | 2 | |
| Secretaries & Administrative Assistants | 43.60 | 283 | 7 | 276 | 4 | 180 | 0 | 50 | 3 | 39 | 0 | |
| Other Office & Administrative Support Workers | 43.90 | 232 | 50 | 182 | 22 | 97 | 13 | 38 | 14 | 39 | 1 | |
| ming, Fishing, & Forestry Occupations | 45 | 4 | 3 | 1 | 0 | 1 | 1 | 0 | 2 | 0 | 0 | |
| Supervisors of Farming, Fishing, & Forestry Workers | 45.10 | 1 | 1 | 0 | 0 | 0 | 1 | 0 | 0 | 0 | 0 | |
| Agricultural Workers | 45.20 | 3 | 2 | 1 | 0 | 1 | 0 | 0 | 2 | 0 | 0 | |
| nstruction & Extraction Occupations | 47 | 463 | 445 | 18 | 244 | 5 | 83 | 5 | 112 | 7 | 6 | |
| Supervisors of Construction & Extraction Workers | 47.10 | 9 | 9 | 0 | 8 | 0 | 0 | 0 | 1 | 0 | 0 | |
| Construction Trades Workers | 47.20 | 336 | 320 | 16 | 187 | 3 | 54 | 5 | 75 | 7 | 4 | |
| lelpers, Construction Trades | 47.30 | 55 | 54 | 1 | 20 | 1 | 10 | 0 | 24 | 0 | 0 | |
| Other Construction & Related Workers | 47.40 | 61 | 60 | 1 | 28 | 1 | 18 | 0 | 12 | 0 | 2 | |
| Extraction Workers | 47.50 | 2 | 2 | 0 | 1 | 0 | 1 | 0 | 0 | 0 | 0 | |
| allation, Maintenance, & Repair Occupations | 49 | 290 | 277 | 13 | 123 | 4 | 62 | 1 | 89 | 7 | 3 | |
| lectrical & Electronic Equipment Mechanics, Installers | 49.20 | 37 | 35 | 2 | 12 | 0 | 14 | 1 | 8 | 0 | 1 | |
| ehicle & Mobile Equipment Mechanics, Installers, Repairers | 49.30 | 99 | 97 | 2 | 54 | 1 | 11 | 0 | 31 | 1 | 1 | |
| Other Installation, Maintenance & Repair Occupations | 49.90 | 150 | 142 | 8 | 56 | 3 | 37 | 0 | 48 | 5 | 1 | |
| duction Occupations | 51 | 296 | 176 | 120 | 65 | 24 | 49 | 25 | 52 | 57 | 10 | |
| upervisors of Production Workers | 51.10 | 10 | 8 | 2 | 2 | 0 | 3 | 0 | 3 | 2 | 0 | |
| ssemblers & Fabricators | 51.20 | 56 | 22 | 34 | 8 | 2 | 5 | 7 | 5 | 18 | 4 | |
| ood Processing Workers | 51.30 | 18 | 10 | 8 | 4 | 3 | 5 | 3 | 1 | 2 | 0 | |
| Netal Workers & Plastic Workers | 51.40 | 63 | 50 | 13 | 26 | 0 | 7 | 1 | 11 | 8 | 6 | |
| rinting Workers | 51.50 | 13 | 10 | 3 | 3 | 1 | 5 | 0 | 2 | 2 | 0 | |
| extile, Apparel, & Furnishings Workers | 51.60 | 12 | 2 | 10 | 1 | 3 | 1 | 3 | 0 | 3 | 0 | |
| Voodworkers | 51.70 | 12 | 11 | 1 | 6 | 0 | 1 | 1 | 4 | 0 | 0 | |
| Plant & System Operators | 51.80 | 5 | 4 | 1 | 1 | 1 | 3 | 0 | 0 | 0 | 0 | |
| Other Production Occupations | 51.90 | 106 | 58 | 48 | 14 | 14 | 18 | 10 | 26 | 22 | 0 | |

| Characteristics of Job Seekers | | | | | | | | Fair | field Cour | nty | | |
|--|-------------|----------------------|---------------|-----------------|---------------|-----------------|---------------|-----------------|------------------|--------------------|---------------|-----------------|
| Occupation | SOC Code | Total Job Seekers | Total Male | Total Female | White Male | White Female | Black Male | Black Female | Hispanic Male | Hispanic Female | Other Male | Other Female |
| Transportation & Material Moving Occupations | 53 | 835 | 536 | 298 | 173 | 102 | 199 | 88 | 154 | 105 | 10 | 3 |
| Supervisors of Transportation & Material Moving Workers | 53.10 | 5 | 5 | 0 | 1 | 0 | 1 | 0 | 3 | 0 | 0 | 0 |
| Air Transportation Workers | 53.20 | 3 | 0 | 3 | 0 | 3 | 0 | 0 | 0 | 0 | 0 | 0 |
| Motor Vehicle Operators | 53.30 | 582 | 354 | 227 | 120 | 89 | 123 | 68 | 102 | 70 | 9 | 0 |
| Rail Transportation Workers | 53.40 | 3 | 3 | 0 | 2 | 0 | 1 | 0 | 0 | 0 | 0 | 0 |
| Water Transportation Workers | 53.50 | 3 | 3 | 0 | 3 | 0 | 0 | 0 | 0 | 0 | 0 | 0 |
| Other Transportation Workers | 53.60 | 42 | 23 | 19 | 13 | 7 | 6 | 8 | 4 | 4 | 0 | 0 |
| Material Moving Workers | 53.70 | 184 | 138 | 46 | 31 | 2 | 63 | 12 | 43 | 29 | 1 | 3 |
| Other Transportation & Material Moving Occupations | 53.90 | 1 | 1 | 0 | 0 | 0 | 1 | 0 | 0 | 0 | 0 | 0 |
| Military Specific Occupations | 55 | 10 | 8 | 2 | 0 | 2 | 2 | 0 | 5 | 0 | 1 | 0 |
| Military Officer Special & Tactical Operations Leaders/Mgrs. | 55.10 | 1 | 0 | 1 | 0 | 1 | 0 | 0 | 0 | 0 | 0 | 0 |
| First-Line Enlisted Military Supervisors/Managers | 55.20 | 2 | 2 | 0 | 0 | 0 | 1 | 0 | 1 | 0 | 0 | 0 |
| Military Enlisted Tactical Operations & Air/Weapon | 55.30 | 6 | 6 | 0 | 0 | 0 | 1 | 0 | 4 | 0 | 1 | 0 |
| Unknown/Unclassifiable Occupations | 99 | 697 | 341 | 355 | 126 | 132 | 110 | 121 | 97 | 93 | 8 | 9 |
| Unknown/Unclassifiable Occupations | 99.90 | 697 | 341 | 355 | 126 | 132 | 110 | 121 | 97 | 93 | 8 | 9 |

| Characteristics of Job Seekers | | | | | | | | Hart | ford Cou | nty | | |
|---|-------------|----------------------|---------------|-----------------|---------------|-----------------|---------------|-----------------|------------------|--------------------|---------------|-----------------|
| Occupation | SOC Code | Total Job Seekers | Total Male | Total Female | White Male | White Female | Black Male | Black Female | Hispanic Male | Hispanic Female | Other Male | Other Female |
| Total - All Occupations | 00 | 14,750 | 7,331 | 7,407 | 3,498 | 3,070 | 1,865 | 2,146 | 1,722 | 2,010 | 246 | 181 |
| Management Occupations | 11 | 1,082 | 565 | 515 | 393 | 320 | 78 | 92 | 73 | 91 | 21 | 12 |
| Top Executives | 11.10 | 92 | 68 | 23 | 48 | 10 | 8 | 6 | 10 | 6 | 2 | 1 |
| Advertising, Marketing, Promotions, Public Rel. Occupations | 11.20 | 172 | 98 | 74 | 76 | 61 | 11 | 5 | 10 | 5 | 1 | 3 |
| Operations Specialties Managers | 11.30 | 305 | 127 | 177 | 92 | 106 | 17 | 34 | 15 | 32 | 3 | 5 |
| Other Management Occupations | 11.90 | 511 | 270 | 241 | 176 | 143 | 41 | 47 | 38 | 48 | 15 | 3 |
| Business & Financial Operations Occupations | 13 | 568 | 257 | 311 | 170 | 185 | 37 | 72 | 34 | 36 | 16 | 18 |
| Business Operations Specialists | 13.10 | 268 | 114 | 154 | 66 | 88 | 21 | 42 | 22 | 19 | 5 | 5 |
| Financial Specialists | 13.20 | 298 | 142 | 156 | 103 | 97 | 16 | 30 | 12 | 17 | 11 | 12 |
| Computer & Mathematical Occupations | 15 | 389 | 267 | 122 | 183 | 72 | 30 | 24 | 24 | 12 | 30 | 14 |
| Computer Specialists | 15.10 | 373 | 258 | 115 | 176 | 71 | 28 | 23 | 24 | 9 | 30 | 12 |
| Mathematical Scientists | 15.20 | 15 | 9 | 6 | 7 | 1 | 2 | 1 | 0 | 2 | 0 | 2 |
| Architecture & Engineering Occupations | 17 | 277 | 231 | 46 | 143 | 26 | 37 | 7 | 28 | 11 | 23 | 2 |
| Architects, Surveyors, & Cartographers | 17.10 | 6 | 3 | 3 | 3 | 2 | 0 | 1 | 0 | 0 | 0 | 0 |
| Engineers | 17.20 | 133 | 117 | 16 | 71 | 10 | 19 | 2 | 8 | 2 | 19 | 2 |
| Drafters, Engineering, & Mapping Technicians | 17.30 | 138 | 111 | 27 | 69 | 14 | 18 | 4 | 20 | 9 | 4 | 0 |
| Life, Physical, & Social Science Occupations | 19 | 91 | 46 | 45 | 31 | 29 | 5 | 3 | 6 | 6 | 4 | 7 |
| Life Scientists | 19.10 | 14 | 10 | 4 | 8 | 3 | 0 | 1 | 2 | 0 | 0 | 0 |
| Physical Scientists | 19.20 | 14 | 9 | 5 | 7 | 4 | 2 | 0 | 0 | 0 | 0 | 1 |
| Social Scientists & Related Workers | 19.30 | 14 | 6 | 8 | 2 | 6 | 1 | 0 | 2 | 1 | 1 | 1 |
| Life, Physical, & Social Science Technicians | 19.40 | 49 | 21 | 28 | 14 | 16 | 2 | 2 | 2 | 5 | 3 | 5 |
| Community & Social Services Occupations | 21 | 325 | 88 | 237 | 33 | 73 | 34 | 103 | 19 | 59 | 2 | 2 |
| Counselors, Social Workers, Other Cmmty./Soc. Svcs. Workers | 21.10 | 316 | 84 | 232 | 32 | 70 | 32 | 102 | 18 | 58 | 2 | 2 |
| Religious Workers | 21.20 | 8 | 4 | 4 | 1 | 3 | 2 | 0 | 1 | 1 | 0 | 0 |
| Legal Occupations | 23 | 80 | 26 | 54 | 20 | 34 | 1 | 10 | 3 | 9 | 2 | 1 |
| Lawyers, Judges, & Related Workers | 23.10 | 29 | 14 | 15 | 12 | 10 | 0 | 4 | 2 | 1 | 0 | 0 |
| Legal Support Workers | 23.20 | 51 | 12 | 39 | 8 | 24 | 1 | 6 | 1 | 8 | 2 | 1 |
| Education, Training, & Library Occupations | 25 | 343 | 87 | 255 | 55 | 124 | 20 | 67 | 9 | 58 | 3 | 6 |
| Postsecondary Teachers | 25.10 | 43 | 14 | 28 | 12 | 11 | 1 | 8 | 1 | 8 | 0 | 1 |
| Primary, Secondary & Special Education Teachers | 25.20 | 49 | 12 | 37 | 5 | 16 | 2 | 12 | 4 | 8 | 1 | 1 |
| Other Teachers & Instructors | 25.30 | 143 | 41 | 102 | 31 | 64 | 8 | 18 | 1 | 16 | 1 | 4 |
| Librarians, Curators, & Archivists | 25.40 | 7 | 2 | 5 | 1 | 4 | 1 | 1 | 0 | 0 | 0 | 0 |
| Other Education, Training, & Library Occupations | 25.90 | 101 | 18 | 83 | 6 | 29 | 8 | 28 | 3 | 26 | 1 | 0 |

| Characteristics of Job Seekers | | | | | | | | Hart | ford Coui | nty | | |
|---|-------------|----------------------|---------------|-----------------|---------------|-----------------|---------------|-----------------|------------------|--------------------|---------------|----------------|
| Occupation | SOC Code | Total Job Seekers | Total Male | Total Female | White Male | White Female | Black Male | Black Female | Hispanic Male | Hispanic Female | Other Male | Other Femal |
| Arts, Design, Entertainment, Sports, & Media Occupations | 27 | 231 | 139 | 92 | 88 | 72 | 20 | 7 | 25 | 9 | 6 | 4 |
| Art & Design Workers | 27.10 | 72 | 39 | 33 | 24 | 31 | 4 | 0 | 10 | 2 | 1 | (|
| Entertainers & Performers, Sports & Related Workers | 27.20 | 69 | 40 | 29 | 21 | 16 | 10 | 4 | 7 | 7 | 2 | 2 |
| Media & Communication Workers | 27.30 | 61 | 38 | 23 | 28 | 18 | 3 | 3 | 5 | 0 | 2 | 2 |
| Media & Communication Equipment Workers | 27.40 | 28 | 21 | 7 | 14 | 7 | 3 | 0 | 3 | 0 | 1 | C |
| Healthcare Practitioners & Technical Occupations | 29 | 342 | 70 | 272 | 40 | 131 | 16 | 80 | 11 | 52 | 3 | ç |
| Health Diagnosing & Treating Practitioners | 29.10 | 143 | 25 | 118 | 12 | 68 | 6 | 28 | 5 | 19 | 2 | 3 |
| Health Technologists & Technicians | 29.20 | 176 | 38 | 138 | 24 | 56 | 7 | 46 | 6 | 30 | 1 | ť |
| Other Healthcare Practitioners & Technical Occupations | 29.90 | 22 | 7 | 15 | 4 | 7 | 3 | 6 | 0 | 2 | 0 | C |
| Healthcare Support Occupations | 31 | 666 | 63 | 603 | 14 | 179 | 36 | 261 | 12 | 150 | 1 | 13 |
| Nursing, Psychiatric, & Home Health Aides | 31.10 | 379 | 35 | 344 | 4 | 67 | 21 | 192 | 9 | 76 | 1 | Ģ |
| Occupational & Physical Therapist Assistants & Aides | 31.20 | 13 | 2 | 11 | 0 | 8 | 2 | 3 | 0 | 0 | 0 | (|
| Other Healthcare Support Occupations | 31.90 | 268 | 25 | 243 | 9 | 103 | 13 | 65 | 3 | 71 | 0 | |
| Protective Service Occupations | 33 | 171 | 106 | 64 | 35 | 20 | 43 | 20 | 27 | 23 | 1 | |
| First-Line Supervisors/Mgrs. of Protective Service Workers | 33.10 | 3 | 2 | 1 | 1 | 0 | 0 | 1 | 1 | 0 | 0 | (|
| Fire Fighting & Prevention Workers | 33.20 | 5 | 4 | 1 | 0 | 0 | 2 | 0 | 2 | 1 | 0 | (|
| Law Enforcement Workers | 33.30 | 24 | 19 | 5 | 4 | 1 | 7 | 2 | 8 | 2 | 0 | (|
| Other Protective Service Workers | 33.90 | 136 | 79 | 56 | 30 | 19 | 33 | 16 | 15 | 20 | 1 | |
| Food Preparation & Serving Related Occupations | 35 | 744 | 361 | 383 | 125 | 185 | 113 | 79 | 112 | 109 | 11 | 1(|
| Supervisors of Food Preparation & Serving Workers | 35.10 | 65 | 46 | 19 | 22 | 8 | 13 | 4 | 9 | 7 | 2 | (|
| Cooks & Food Preparation Workers | 35.20 | 301 | 171 | 130 | 55 | 53 | 62 | 38 | 49 | 35 | 5 | 4 |
| Food & Beverage Serving Workers | 35.30 | 210 | 61 | 149 | 22 | 87 | 20 | 23 | 19 | 36 | 0 | |
| Other Food Preparation & Serving Related Workers | 35.90 | 165 | 81 | 84 | 26 | 37 | 17 | 14 | 35 | 30 | 3 | |
| Building & Grounds Cleaning & Maintenance Occupations | 37 | 238 | 160 | 78 | 55 | 18 | 32 | 22 | 72 | 37 | 1 | |
| Supervisors of Bldg./Grounds Cleaning & Maintenance Workers | 37.10 | 10 | 9 | 1 | 3 | 0 | 1 | 0 | 5 | 1 | 0 | (|
| Building Cleaning & Pest Control Workers | 37.20 | 146 | 74 | 72 | 16 | 15 | 19 | 22 | 38 | 34 | 1 | |
| Grounds Maintenance Workers | 37.30 | 81 | 77 | 4 | 36 | 3 | 12 | 0 | 29 | 1 | 0 | (|
| Personal Care & Service Occupations | 39 | 240 | 51 | 189 | 15 | 68 | 22 | 68 | 8 | 52 | 6 | 1 |
| Supervisors of Personal Care & Service Workers | 39.10 | 4 | 1 | 3 | 1 | 1 | 0 | 2 | 0 | 0 | 0 | (|
| Animal Care & Service Workers | 39.20 | 10 | 3 | 7 | 2 | 5 | 1 | 0 | 0 | 2 | 0 | (|
| Entertainment Attendants & Related Workers | 39.30 | 10 | 8 | 2 | 6 | 1 | 0 | 0 | 0 | 1 | 2 | (|
| Funeral Service Workers | 39.40 | 2 | 2 | 0 | 0 | 0 | 2 | 0 | 0 | 0 | 0 | (|
| Personal Appearance Workers | 39.50 | 22 | 3 | 19 | 0 | 11 | 1 | 1 | 1 | 7 | 1 | (|
| Transportation, Tourism, & Lodging Attendants | 39.60 | 5 | 2 | 3 | 1 | 1 | 0 | 1 | 1 | 1 | 0 | (|
| Other Personal Care & Service Workers | 39.90 | 183 | 32 | 151 | 5 | 49 | 18 | 63 | 6 | 38 | 3 | |

| Characteristics of Job Seekers | | | | | | | | Hart | ford Cour | nty | | |
|---|-------------|----------------------|---------------|-----------------|---------------|-----------------|---------------|-----------------|------------------|--------------------|---------------|-----------------|
| Occupation | SOC Code | Total Job Seekers | Total Male | Total Female | White Male | White Female | Black Male | Black Female | Hispanic Male | Hispanic Female | Other Male | Other Female |
| Sales & Related Occupations | 41 | 980 | 392 | 586 | 233 | 196 | 66 | 164 | 75 | 211 | 18 | 15 |
| Supervisors of Sales Workers | 41.10 | 50 | 25 | 25 | 17 | 14 | 2 | 4 | 5 | 6 | 1 | 1 |
| Retail Sales Workers | 41.20 | 576 | 157 | 417 | 64 | 107 | 38 | 128 | 48 | 173 | 7 | 9 |
| Sales Representatives, Services | 41.30 | 196 | 121 | 75 | 88 | 38 | 16 | 15 | 13 | 20 | 4 | 2 |
| Sales Representatives, Wholesale & Manufacturing | 41.40 | 78 | 49 | 29 | 35 | 16 | 4 | 7 | 6 | 4 | 4 | 2 |
| Other Sales & Related Workers | 41.90 | 74 | 39 | 35 | 29 | 20 | 6 | 8 | 3 | 6 | 1 | 1 |
| Office & Administrative Support Occupations | 43 | 2,390 | 710 | 1,678 | 256 | 765 | 252 | 505 | 188 | 384 | 14 | 24 |
| Supervisors of Office & Administrative Support Workers | 43.10 | 38 | 11 | 27 | 4 | 15 | 4 | 4 | 2 | 8 | 1 | 0 |
| Communications Equipment Operators | 43.20 | 3 | 2 | 1 | 1 | 1 | 1 | 0 | 0 | 0 | 0 | 0 |
| Financial Clerks | 43.30 | 175 | 31 | 144 | 14 | 78 | 14 | 36 | 1 | 28 | 2 | 2 |
| Information & Record Clerks | 43.40 | 868 | 188 | 679 | 81 | 253 | 65 | 246 | 41 | 173 | 1 | 7 |
| Material Recording, Scheduling, Dispatch/Distribution Workers | 43.50 | 516 | 382 | 133 | 111 | 55 | 141 | 42 | 127 | 35 | 3 | 1 |
| Secretaries & Administrative Assistants | 43.60 | 348 | 19 | 329 | 6 | 175 | 4 | 81 | 9 | 67 | 0 | 6 |
| Other Office & Administrative Support Workers | 43.90 | 433 | 75 | 358 | 38 | 183 | 22 | 96 | 8 | 71 | 7 | 8 |
| Farming, Fishing, & Forestry Occupations | 45 | 21 | 14 | 7 | 5 | 6 | 2 | 0 | 7 | 1 | 0 | 0 |
| Supervisors of Farming, Fishing, & Forestry Workers | 45.10 | 1 | 1 | 0 | 1 | 0 | 0 | 0 | 0 | 0 | 0 | 0 |
| Agricultural Workers | 45.20 | 17 | 10 | 7 | 2 | 6 | 2 | 0 | 6 | 1 | 0 | 0 |
| Fishing & Hunting Workers | 45.30 | 1 | 1 | 0 | 1 | 0 | 0 | 0 | 0 | 0 | 0 | 0 |
| Forest, Conservation, & Logging Workers | 45.40 | 2 | 2 | 0 | 1 | 0 | 0 | 0 | 1 | 0 | 0 | 0 |
| Construction & Extraction Occupations | 47 | 843 | 809 | 33 | 437 | 12 | 165 | 7 | 196 | 13 | 11 | 1 |
| Supervisors of Construction & Extraction Workers | 47.10 | 10 | 10 | 0 | 7 | 0 | 0 | 0 | 3 | 0 | 0 | 0 |
| Construction Trades Workers | 47.20 | 649 | 628 | 21 | 347 | 9 | 130 | 4 | 145 | 8 | 6 | 0 |
| Helpers, Construction Trades | 47.30 | 77 | 73 | 4 | 37 | 2 | 13 | 2 | 22 | 0 | 1 | 0 |
| Other Construction & Related Workers | 47.40 | 99 | 91 | 7 | 42 | 1 | 20 | 1 | 25 | 5 | 4 | 0 |
| Extraction Workers | 47.50 | 8 | 7 | 1 | 4 | 0 | 2 | 0 | 1 | 0 | 0 | 1 |
| Installation, Maintenance, & Repair Occupations | 49 | 427 | 397 | 29 | 205 | 6 | 88 | 3 | 97 | 19 | 7 | 1 |
| Supervisors of Installation, Maintenance, & Repair Workers | 49.10 | 5 | 5 | 0 | 4 | 0 | 1 | 0 | 0 | 0 | 0 | 0 |
| Electrical & Electronic Equipment Mechanics, Installers | 49.20 | 34 | 33 | 1 | 15 | 1 | 9 | 0 | 8 | 0 | 1 | 0 |
| Vehicle & Mobile Equipment Mechanics, Installers, Repairers | 49.30 | 118 | 115 | 2 | 57 | 1 | 30 | 0 | 24 | 1 | 4 | 0 |
| Other Installation, Maintenance & Repair Occupations | 49.90 | 265 | 242 | 23 | 129 | 4 | 46 | 3 | 65 | 15 | 2 | 1 |

| Characteristics of Job Seekers | | | | | | | | Hart | ford Cour | nty | | |
|--|-------------|----------------------|---------------|-----------------|---------------|-----------------|---------------|-----------------|------------------|--------------------|---------------|--------------|
| Occupation | SOC Code | Total Job Seekers | Total Male | Total Female | White Male | White Female | Black Male | Black Female | Hispanic Male | Hispanic Female | Other Male | Othe Fema |
| Production Occupations | 51 | 891 | 649 | 241 | 301 | 84 | 126 | 35 | 191 | 108 | 31 | 1 |
| Supervisors of Production Workers | 51.10 | 14 | 10 | 4 | 4 | 3 | 2 | 0 | 3 | 1 | 1 | |
| Assemblers & Fabricators | 51.20 | 153 | 82 | 71 | 32 | 18 | 17 | 4 | 31 | 41 | 2 | |
| Food Processing Workers | 51.30 | 44 | 24 | 20 | 9 | 5 | 10 | 5 | 5 | 10 | 0 | |
| Metal Workers & Plastic Workers | 51.40 | 340 | 310 | 29 | 174 | 18 | 45 | 3 | 68 | 7 | 23 | |
| Printing Workers | 51.50 | 34 | 28 | 6 | 22 | 1 | 3 | 2 | 3 | 3 | 0 | |
| Textile, Apparel, & Furnishings Workers | 51.60 | 45 | 19 | 26 | 1 | 5 | 5 | 6 | 12 | 13 | 1 | |
| Woodworkers | 51.70 | 11 | 9 | 2 | 5 | 1 | 2 | 1 | 2 | 0 | 0 | |
| Plant & System Operators | 51.80 | 18 | 16 | 2 | 12 | 1 | 1 | 0 | 3 | 1 | 0 | |
| Other Production Occupations | 51.90 | 225 | 146 | 79 | 41 | 31 | 41 | 14 | 61 | 31 | 3 | |
| Fransportation & Material Moving Occupations | 53 | 1,649 | 1,006 | 642 | 351 | 180 | 336 | 173 | 301 | 280 | 18 | |
| Supervisors of Transportation & Material Moving Workers | 53.10 | 12 | 9 | 3 | 4 | 2 | 4 | 0 | 1 | 1 | 0 | |
| Air Transportation Workers | 53.20 | 1 | 0 | 1 | 0 | 0 | 0 | 1 | 0 | 0 | 0 | |
| Motor Vehicle Operators | 53.30 | 1,001 | 509 | 491 | 220 | 149 | 150 | 123 | 134 | 217 | 5 | |
| Water Transportation Workers | 53.50 | 1 | 0 | 1 | 0 | 0 | 0 | 1 | 0 | 0 | 0 | |
| Other Transportation Workers | 53.60 | 121 | 64 | 57 | 23 | 13 | 18 | 26 | 20 | 18 | 3 | |
| Material Moving Workers | 53.70 | 497 | 414 | 83 | 103 | 15 | 162 | 21 | 139 | 41 | 10 | |
| Other Transportation & Material Moving Occupations | 53.90 | 1 | 0 | 1 | 0 | 0 | 0 | 0 | 0 | 0 | 0 | |
| Ailitary Specific Occupations | 55 | 11 | 7 | 4 | 3 | 2 | 3 | 0 | 1 | 2 | 0 | |
| Military Officer Special & Tactical Operations Leaders/Mgrs. | 55.10 | 2 | 2 | 0 | 2 | 0 | 0 | 0 | 0 | 0 | 0 | |
| First-Line Enlisted Military Supervisors/Managers | 55.20 | 2 | 1 | 1 | 0 | 0 | 1 | 0 | 0 | 1 | 0 | |
| Military Enlisted Tactical Operations & Air/Weapon | 55.30 | 7 | 4 | 3 | 1 | 2 | 2 | 0 | 1 | 1 | 0 | |
| Inknown/Unclassifiable Occupations | 99 | 1,751 | 830 | 921 | 307 | 283 | 303 | 344 | 203 | 278 | 17 | 1 |
| Unknown/Unclassifiable Occupations | 99.90 | 1,751 | 830 | 921 | 307 | 283 | 303 | 344 | 203 | 278 | 17 | 1 |

| Characteristics of Job Seekers | | | | | | | | Litch | field Cou | nty | | |
|---|-------------|----------------------|---------------|-----------------|---------------|-----------------|---------------|-----------------|------------------|--------------------|---------------|-----------------|
| Occupation | SOC Code | Total Job Seekers | Total Male | Total Female | White Male | White Female | Black Male | Black Female | Hispanic Male | Hispanic Female | Other Male | Other Female |
| Total - All Occupations | 00 | 2,729 | 1,510 | 1,218 | 1,295 | 1,046 | 73 | 47 | 118 | 110 | 24 | 15 |
| Management Occupations | 11 | 212 | 118 | 94 | 110 | 87 | 2 | 2 | 4 | 4 | 2 | 1 |
| Top Executives | 11.10 | 20 | 15 | 5 | 15 | 4 | 0 | 1 | 0 | 0 | 0 | 0 |
| Advertising, Marketing, Promotions, Public Rel. Occupations | 11.20 | 38 | 24 | 14 | 23 | 12 | 0 | 0 | 0 | 2 | 1 | 0 |
| Operations Specialties Managers | 11.30 | 50 | 27 | 23 | 26 | 21 | 0 | 0 | 1 | 1 | 0 | 1 |
| Other Management Occupations | 11.90 | 104 | 52 | 52 | 46 | 50 | 2 | 1 | 3 | 1 | 1 | 0 |
| Business & Financial Operations Occupations | 13 | 81 | 37 | 44 | 35 | 40 | 2 | 2 | 0 | 2 | 0 | 0 |
| Business Operations Specialists | 13.10 | 30 | 13 | 17 | 13 | 16 | 0 | 0 | 0 | 1 | 0 | 0 |
| Financial Specialists | 13.20 | 51 | 24 | 27 | 22 | 24 | 2 | 2 | 0 | 1 | 0 | 0 |
| Computer & Mathematical Occupations | 15 | 60 | 50 | 10 | 36 | 10 | 2 | 0 | 7 | 0 | 5 | 0 |
| Computer Specialists | 15.10 | 59 | 49 | 10 | 35 | 10 | 2 | 0 | 7 | 0 | 5 | 0 |
| Mathematical Scientists | 15.20 | 1 | 1 | 0 | 1 | 0 | 0 | 0 | 0 | 0 | 0 | 0 |
| Architecture & Engineering Occupations | 17 | 69 | 56 | 13 | 52 | 12 | 3 | 1 | 1 | 0 | 0 | 0 |
| Architects, Surveyors, & Cartographers | 17.10 | 3 | 2 | 1 | 2 | 1 | 0 | 0 | 0 | 0 | 0 | 0 |
| Engineers | 17.20 | 29 | 25 | 4 | 23 | 4 | 2 | 0 | 0 | 0 | 0 | 0 |
| Drafters, Engineering, & Mapping Technicians | 17.30 | 37 | 29 | 8 | 27 | 7 | 1 | 1 | 1 | 0 | 0 | 0 |
| Life, Physical, & Social Science Occupations | 19 | 20 | 10 | 10 | 8 | 8 | 1 | 1 | 0 | 0 | 1 | 1 |
| Life Scientists | 19.10 | 1 | 0 | 1 | 0 | 1 | 0 | 0 | 0 | 0 | 0 | 0 |
| Physical Scientists | 19.20 | 7 | 6 | 1 | 5 | 0 | 0 | 0 | 0 | 0 | 1 | 1 |
| Social Scientists & Related Workers | 19.30 | 1 | 0 | 1 | 0 | 1 | 0 | 0 | 0 | 0 | 0 | 0 |
| Life, Physical, & Social Science Technicians | 19.40 | 10 | 4 | 6 | 3 | 5 | 1 | 1 | 0 | 0 | 0 | 0 |
| Community & Social Services Occupations | 21 | 49 | 11 | 38 | 9 | 30 | 0 | 2 | 2 | 6 | 0 | 0 |
| Counselors, Social Workers, Other Cmmty./Soc. Svcs. Workers | 21.10 | 49 | 11 | 38 | 9 | 30 | 0 | 2 | 2 | 6 | 0 | 0 |
| Legal Occupations | 23 | 8 | 0 | 8 | 0 | 4 | 0 | 1 | 0 | 3 | 0 | 0 |
| Lawyers, Judges, & Related Workers | 23.10 | 1 | 0 | 1 | 0 | 1 | 0 | 0 | 0 | 0 | 0 | 0 |
| Legal Support Workers | 23.20 | 7 | 0 | 7 | 0 | 3 | 0 | 1 | 0 | 3 | 0 | 0 |
| Education, Training, & Library Occupations | 25 | 46 | 7 | 39 | 7 | 37 | 0 | 1 | 0 | 1 | 0 | 0 |
| Postsecondary Teachers | 25.10 | 7 | 1 | 6 | 1 | 6 | 0 | 0 | 0 | 0 | 0 | 0 |
| Primary, Secondary & Special Education Teachers | 25.20 | 10 | 1 | 9 | 1 | 9 | 0 | 0 | 0 | 0 | 0 | 0 |
| Other Teachers & Instructors | 25.30 | 19 | 3 | 16 | 3 | 16 | 0 | 0 | 0 | 0 | 0 | 0 |
| Other Education, Training, & Library Occupations | 25.90 | 10 | 2 | 8 | 2 | 6 | 0 | 1 | 0 | 1 | 0 | 0 |
| Arts, Design, Entertainment, Sports, & Media Occupations | 27 | 59 | 31 | 28 | 27 | 26 | 1 | 0 | 3 | 2 | 0 | 0 |
| Art & Design Workers | 27.10 | 30 | 13 | 17 | 11 | 16 | 0 | 0 | 2 | 1 | 0 | 0 |
| Entertainers & Performers, Sports & Related Workers | 27.20 | 16 | 11 | 5 | 10 | 5 | 1 | 0 | 0 | 0 | 0 | 0 |
| Media & Communication Workers | 27.30 | 9 | 3 | 6 | 3 | 5 | 0 | 0 | 0 | 1 | 0 | 0 |
| Media & Communication Equipment Workers | 27.40 | 4 | 4 | 0 | 3 | 0 | 0 | 0 | 1 | 0 | 0 | 0 |

Connecticut Department of Labor - Office of Research ~ Labor Market Information

| Characteristics of Job Seekers | | | | | | | | Litch | field Cou | nty | | |
|---|-------------|----------------------|---------------|-----------------|---------------|-----------------|---------------|-----------------|------------------|--------------------|---------------|-----------------|
| Occupation | SOC Code | Total Job Seekers | Total Male | Total Female | White Male | White Female | Black Male | Black Female | Hispanic Male | Hispanic Female | Other Male | Other Female |
| Healthcare Practitioners & Technical Occupations | 29 | 77 | 13 | 64 | 10 | 60 | 1 | 2 | 2 | 2 | 0 | 0 |
| Health Diagnosing & Treating Practitioners | 29.10 | 39 | 5 | 34 | 4 | 31 | 0 | 2 | 1 | 1 | 0 | 0 |
| Health Technologists & Technicians | 29.20 | 34 | 8 | 26 | 6 | 25 | 1 | 0 | 1 | 1 | 0 | 0 |
| Other Healthcare Practitioners & Technical Occupations | 29.90 | 4 | 0 | 4 | 0 | 4 | 0 | 0 | 0 | 0 | 0 | 0 |
| Healthcare Support Occupations | 31 | 104 | 13 | 91 | 9 | 71 | 2 | 7 | 2 | 11 | 0 | 2 |
| Nursing, Psychiatric, & Home Health Aides | 31.10 | 72 | 10 | 62 | 6 | 49 | 2 | 4 | 2 | 9 | 0 | 0 |
| Occupational & Physical Therapist Assistants & Aides | 31.20 | 2 | 0 | 2 | 0 | 2 | 0 | 0 | 0 | 0 | 0 | 0 |
| Other Healthcare Support Occupations | 31.90 | 29 | 3 | 26 | 3 | 19 | 0 | 3 | 0 | 2 | 0 | 2 |
| Protective Service Occupations | 33 | 22 | 18 | 4 | 15 | 3 | 0 | 0 | 3 | 1 | 0 | 0 |
| Fire Fighting & Prevention Workers | 33.20 | 2 | 2 | 0 | 2 | 0 | 0 | 0 | 0 | 0 | 0 | 0 |
| Law Enforcement Workers | 33.30 | 5 | 5 | 0 | 4 | 0 | 0 | 0 | 1 | 0 | 0 | 0 |
| Other Protective Service Workers | 33.90 | 15 | 11 | 4 | 9 | 3 | 0 | 0 | 2 | 1 | 0 | 0 |
| Food Preparation & Serving Related Occupations | 35 | 98 | 42 | 56 | 35 | 53 | 2 | 0 | 4 | 2 | 1 | 1 |
| Supervisors of Food Preparation & Serving Workers | 35.10 | 16 | 12 | 4 | 11 | 4 | 0 | 0 | 1 | 0 | 0 | 0 |
| Cooks & Food Preparation Workers | 35.20 | 32 | 17 | 15 | 12 | 14 | 2 | 0 | 2 | 0 | 1 | 1 |
| Food & Beverage Serving Workers | 35.30 | 33 | 5 | 28 | 4 | 27 | 0 | 0 | 1 | 1 | 0 | 0 |
| Other Food Preparation & Serving Related Workers | 35.90 | 17 | 8 | 9 | 8 | 8 | 0 | 0 | 0 | 1 | 0 | 0 |
| Building & Grounds Cleaning & Maintenance Occupations | 37 | 60 | 40 | 20 | 38 | 17 | 1 | 1 | 1 | 2 | 0 | 0 |
| Supervisors of Bldg./Grounds Cleaning & Maintenance Workers | 37.10 | 6 | 5 | 1 | 5 | 1 | 0 | 0 | 0 | 0 | 0 | 0 |
| Building Cleaning & Pest Control Workers | 37.20 | 21 | 8 | 13 | 7 | 10 | 1 | 1 | 0 | 2 | 0 | 0 |
| Grounds Maintenance Workers | 37.30 | 32 | 26 | 6 | 25 | 6 | 0 | 0 | 1 | 0 | 0 | 0 |
| Personal Care & Service Occupations | 39 | 36 | 4 | 31 | 3 | 20 | 0 | 3 | 1 | 7 | 0 | 1 |
| Funeral Service Workers | 39.40 | 1 | 1 | 0 | 0 | 0 | 0 | 0 | 1 | 0 | 0 | 0 |
| Personal Appearance Workers | 39.50 | 5 | 0 | 4 | 0 | 2 | 0 | 1 | 0 | 1 | 0 | 0 |
| Other Personal Care & Service Workers | 39.90 | 28 | 1 | 27 | 1 | 18 | 0 | 2 | 0 | 6 | 0 | 1 |
| Sales & Related Occupations | 41 | 173 | 98 | 75 | 86 | 67 | 4 | 2 | 6 | 6 | 2 | 0 |
| Supervisors of Sales Workers | 41.10 | 5 | 5 | 0 | 5 | 0 | 0 | 0 | 0 | 0 | 0 | 0 |
| Retail Sales Workers | 41.20 | 90 | 41 | 49 | 35 | 44 | 2 | 1 | 3 | 4 | 1 | 0 |
| Sales Representatives, Services | 41.30 | 39 | 30 | 9 | 27 | 9 | 1 | 0 | 2 | 0 | 0 | 0 |
| Sales Representatives, Wholesale & Manufacturing | 41.40 | 22 | 14 | 8 | 12 | 7 | 1 | 0 | 0 | 1 | 1 | 0 |
| Other Sales & Related Workers | 41.90 | 17 | 8 | 9 | 7 | 7 | 0 | 1 | 1 | 1 | 0 | 0 |

| Characteristics of Job Seekers | | | | | | | | Litch | field Cou | nty | | |
|---|-------------|----------------------|---------------|-----------------|---------------|-----------------|---------------|-----------------|------------------|--------------------|---------------|--------------|
| Occupation | SOC Code | Total Job Seekers | Total Male | Total Female | White Male | White Female | Black Male | Black Female | Hispanic Male | Hispanic Female | Other Male | Othe Fema |
| fice & Administrative Support Occupations | 43 | 318 | 82 | 236 | 64 | 213 | 7 | 5 | 7 | 17 | 4 | 1 |
| Supervisors of Office & Administrative Support Workers | 43.10 | 3 | 1 | 2 | 1 | 1 | 0 | 0 | 0 | 1 | 0 | (|
| Communications Equipment Operators | 43.20 | 4 | 1 | 3 | 0 | 2 | 0 | 0 | 1 | 1 | 0 | (|
| Financial Clerks | 43.30 | 38 | 1 | 37 | 1 | 36 | 0 | 0 | 0 | 1 | 0 | (|
| Information & Record Clerks | 43.40 | 107 | 34 | 73 | 26 | 63 | 2 | 3 | 3 | 7 | 3 | (|
| Material Recording, Scheduling, Dispatch/Distribution Workers | 43.50 | 46 | 34 | 12 | 25 | 12 | 5 | 0 | 3 | 0 | 1 | (|
| Secretaries & Administrative Assistants | 43.60 | 70 | 3 | 67 | 3 | 57 | 0 | 2 | 0 | 7 | 0 | |
| Other Office & Administrative Support Workers | 43.90 | 49 | 7 | 42 | 7 | 42 | 0 | 0 | 0 | 0 | 0 | (|
| rming, Fishing, & Forestry Occupations | 45 | 11 | 7 | 4 | 6 | 4 | 0 | 0 | 1 | 0 | 0 | (|
| Supervisors of Farming, Fishing, & Forestry Workers | 45.10 | 1 | 0 | 1 | 0 | 1 | 0 | 0 | 0 | 0 | 0 | |
| Agricultural Workers | 45.20 | 10 | 7 | 3 | 6 | 3 | 0 | 0 | 1 | 0 | 0 | |
| onstruction & Extraction Occupations | 47 | 249 | 247 | 2 | 229 | 1 | 6 | 0 | 11 | 0 | 1 | |
| Supervisors of Construction & Extraction Workers | 47.10 | 1 | 1 | 0 | 1 | 0 | 0 | 0 | 0 | 0 | 0 | |
| Construction Trades Workers | 47.20 | 176 | 174 | 2 | 162 | 1 | 2 | 0 | 9 | 0 | 1 | |
| Helpers, Construction Trades | 47.30 | 36 | 36 | 0 | 34 | 0 | 0 | 0 | 2 | 0 | 0 | |
| Other Construction & Related Workers | 47.40 | 30 | 30 | 0 | 27 | 0 | 3 | 0 | 0 | 0 | 0 | |
| Extraction Workers | 47.50 | 6 | 6 | 0 | 5 | 0 | 1 | 0 | 0 | 0 | 0 | |
| stallation, Maintenance, & Repair Occupations | 49 | 83 | 79 | 4 | 73 | 2 | 1 | 1 | 4 | 1 | 1 | |
| Supervisors of Installation, Maintenance, & Repair Workers | 49.10 | 3 | 3 | 0 | 3 | 0 | 0 | 0 | 0 | 0 | 0 | |
| Electrical & Electronic Equipment Mechanics, Installers | 49.20 | 5 | 4 | 1 | 4 | 1 | 0 | 0 | 0 | 0 | 0 | |
| Vehicle & Mobile Equipment Mechanics, Installers, Repairers | 49.30 | 23 | 22 | 1 | 22 | 1 | 0 | 0 | 0 | 0 | 0 | |
| Other Installation, Maintenance & Repair Occupations | 49.90 | 52 | 50 | 2 | 44 | 0 | 1 | 1 | 4 | 1 | 1 | |
| oduction Occupations | 51 | 183 | 141 | 42 | 113 | 27 | 7 | 1 | 18 | 12 | 3 | |
| Supervisors of Production Workers | 51.10 | 6 | 6 | 0 | 6 | 0 | 0 | 0 | 0 | 0 | 0 | |
| Assemblers & Fabricators | 51.20 | 26 | 14 | 12 | 10 | 8 | 1 | 0 | 3 | 4 | 0 | |
| Food Processing Workers | 51.30 | 8 | 5 | 3 | 5 | 2 | 0 | 0 | 0 | 1 | 0 | |
| Metal Workers & Plastic Workers | 51.40 | 78 | 69 | 9 | 59 | 8 | 3 | 0 | 7 | 1 | 0 | |
| Printing Workers | 51.50 | 3 | 2 | 1 | 2 | 1 | 0 | 0 | 0 | 0 | 0 | |
| Textile, Apparel, & Furnishings Workers | 51.60 | 5 | 0 | 5 | 0 | 3 | 0 | 0 | 0 | 2 | 0 | |
| Woodworkers | 51.70 | 13 | 13 | 0 | 10 | 0 | 0 | 0 | 2 | 0 | 1 | |
| Plant & System Operators | 51.80 | 2 | 1 | 1 | 0 | 1 | 0 | 0 | 1 | 0 | 0 | |
| Other Production Occupations | 51.90 | 41 | 31 | 10 | 21 | 4 | 3 | 0 | 5 | 4 | 2 | |

| Characteristics of Job Seekers | | | | | | | | Litch | field Cou | nty | | |
|--|-------------|----------------------|---------------|-----------------|---------------|-----------------|---------------|-----------------|------------------|--------------------|---------------|-----------------|
| Occupation | SOC Code | Total Job Seekers | Total Male | Total Female | White Male | White Female | Black Male | Black Female | Hispanic Male | Hispanic Female | Other Male | Other Female |
| Transportation & Material Moving Occupations | 53 | 304 | 178 | 126 | 151 | 109 | 10 | 3 | 15 | 12 | 2 | 2 |
| Supervisors of Transportation & Material Moving Workers | 53.10 | 1 | 1 | 0 | 1 | 0 | 0 | 0 | 0 | 0 | 0 | 0 |
| Air Transportation Workers | 53.20 | 1 | 0 | 1 | 0 | 1 | 0 | 0 | 0 | 0 | 0 | 0 |
| Motor Vehicle Operators | 53.30 | 210 | 112 | 98 | 96 | 91 | 6 | 3 | 9 | 4 | 1 | 0 |
| Water Transportation Workers | 53.50 | 1 | 1 | 0 | 1 | 0 | 0 | 0 | 0 | 0 | 0 | 0 |
| Other Transportation Workers | 53.60 | 18 | 10 | 8 | 9 | 7 | 1 | 0 | 0 | 1 | 0 | 0 |
| Material Moving Workers | 53.70 | 69 | 53 | 16 | 43 | 8 | 3 | 0 | 6 | 6 | 1 | 2 |
| Military Specific Occupations | 55 | 3 | 3 | 0 | 3 | 0 | 0 | 0 | 0 | 0 | 0 | 0 |
| Military Officer Special & Tactical Operations Leaders/Mgrs. | 55.10 | 1 | 1 | 0 | 1 | 0 | 0 | 0 | 0 | 0 | 0 | 0 |
| Military Enlisted Tactical Operations & Air/Weapon | 55.30 | 2 | 2 | 0 | 2 | 0 | 0 | 0 | 0 | 0 | 0 | 0 |
| Unknown/Unclassifiable Occupations | 99 | 404 | 225 | 179 | 176 | 145 | 21 | 12 | 26 | 19 | 2 | 3 |
| Unknown/Unclassifiable Occupations | 99.90 | 404 | 225 | 179 | 176 | 145 | 21 | 12 | 26 | 19 | 2 | 3 |

| Characteristics of Job Seekers | | | | | | | | Midd | lesex Cou | nty | | |
|---|-------------|----------------------|---------------|-----------------|---------------|-----------------|---------------|-----------------|------------------|--------------------|---------------|-----------------|
| Occupation | SOC Code | Total Job Seekers | Total Male | Total Female | White Male | White Female | Black Male | Black Female | Hispanic Male | Hispanic Female | Other Male | Other Female |
| Total - All Occupations | 00 | 1,991 | 1,012 | 978 | 762 | 748 | 104 | 110 | 115 | 93 | 31 | 27 |
| Management Occupations | 11 | 236 | 127 | 108 | 109 | 96 | 6 | 5 | 7 | 6 | 5 | 1 |
| Top Executives | 11.10 | 23 | 11 | 12 | 7 | 11 | 1 | 1 | 2 | 0 | 1 | 0 |
| Advertising, Marketing, Promotions, Public Rel. Occupations | 11.20 | 47 | 23 | 23 | 21 | 20 | 2 | 1 | 0 | 2 | 0 | 0 |
| Operations Specialties Managers | 11.30 | 60 | 27 | 33 | 23 | 27 | 1 | 2 | 0 | 4 | 3 | 0 |
| Other Management Occupations | 11.90 | 105 | 66 | 39 | 58 | 38 | 2 | 0 | 5 | 0 | 1 | 1 |
| Business & Financial Operations Occupations | 13 | 123 | 59 | 64 | 47 | 52 | 4 | 6 | 4 | 3 | 4 | 3 |
| Business Operations Specialists | 13.10 | 49 | 23 | 26 | 19 | 20 | 1 | 4 | 2 | 2 | 1 | 0 |
| Financial Specialists | 13.20 | 74 | 36 | 38 | 28 | 32 | 3 | 2 | 2 | 1 | 3 | 3 |
| Computer & Mathematical Occupations | 15 | 80 | 53 | 27 | 38 | 16 | 5 | 5 | 5 | 3 | 5 | 3 |
| Computer Specialists | 15.10 | 77 | 52 | 25 | 37 | 16 | 5 | 5 | 5 | 2 | 5 | 2 |
| Mathematical Scientists | 15.20 | 3 | 1 | 2 | 1 | 0 | 0 | 0 | 0 | 1 | 0 | 1 |
| Architecture & Engineering Occupations | 17 | 58 | 49 | 9 | 39 | 6 | 3 | 1 | 6 | 2 | 1 | 0 |
| Architects, Surveyors, & Cartographers | 17.10 | 3 | 3 | 0 | 3 | 0 | 0 | 0 | 0 | 0 | 0 | 0 |
| Engineers | 17.20 | 28 | 25 | 3 | 20 | 2 | 3 | 0 | 1 | 1 | 1 | 0 |
| Drafters, Engineering, & Mapping Technicians | 17.30 | 27 | 21 | 6 | 16 | 4 | 0 | 1 | 5 | 1 | 0 | 0 |
| Life, Physical, & Social Science Occupations | 19 | 34 | 15 | 19 | 10 | 15 | 1 | 1 | 1 | 2 | 3 | 1 |
| Life Scientists | 19.10 | 11 | 3 | 8 | 3 | 6 | 0 | 0 | 0 | 1 | 0 | 1 |
| Physical Scientists | 19.20 | 5 | 2 | 3 | 1 | 3 | 0 | 0 | 0 | 0 | 1 | 0 |
| Social Scientists & Related Workers | 19.30 | 4 | 3 | 1 | 1 | 0 | 0 | 0 | 1 | 1 | 1 | 0 |
| Life, Physical, & Social Science Technicians | 19.40 | 14 | 7 | 7 | 5 | 6 | 1 | 1 | 0 | 0 | 1 | 0 |
| Community & Social Services Occupations | 21 | 33 | 8 | 25 | 6 | 16 | 2 | 4 | 0 | 5 | 0 | 0 |
| Counselors, Social Workers, Other Cmmty./Soc. Svcs. Workers | 21.10 | 30 | 6 | 24 | 4 | 15 | 2 | 4 | 0 | 5 | 0 | 0 |
| Religious Workers | 21.20 | 2 | 1 | 1 | 1 | 1 | 0 | 0 | 0 | 0 | 0 | 0 |
| Legal Occupations | 23 | 15 | 4 | 11 | 2 | 9 | 1 | 0 | 1 | 2 | 0 | 0 |
| Lawyers, Judges, & Related Workers | 23.10 | 5 | 3 | 2 | 2 | 2 | 1 | 0 | 0 | 0 | 0 | 0 |
| Legal Support Workers | 23.20 | 10 | 1 | 9 | 0 | 7 | 0 | 0 | 1 | 2 | 0 | 0 |
| Education, Training, & Library Occupations | 25 | 60 | 16 | 44 | 10 | 41 | 1 | 2 | 5 | 0 | 0 | 1 |
| Postsecondary Teachers | 25.10 | 6 | 2 | 4 | 0 | 3 | 0 | 1 | 2 | 0 | 0 | 0 |
| Primary, Secondary & Special Education Teachers | 25.20 | 11 | 3 | 8 | 1 | 8 | 1 | 0 | 1 | 0 | 0 | 0 |
| Other Teachers & Instructors | 25.30 | 22 | 8 | 14 | 7 | 14 | 0 | 0 | 1 | 0 | 0 | 0 |
| Librarians, Curators, & Archivists | 25.40 | 4 | 1 | 3 | 1 | 3 | 0 | 0 | 0 | 0 | 0 | 0 |
| Other Education, Training, & Library Occupations | 25.90 | 16 | 2 | 14 | 1 | 12 | 0 | 1 | 1 | 0 | 0 | 1 |

| Characteristics of Job Seekers | | | | | | | | Midd | lesex Cou | nty | | |
|---|-------------|----------------------|---------------|-----------------|---------------|-----------------|---------------|-----------------|------------------|--------------------|---------------|-----------------|
| Occupation | SOC Code | Total Job Seekers | Total Male | Total Female | White Male | White Female | Black Male | Black Female | Hispanic Male | Hispanic Female | Other Male | Other Female |
| Arts, Design, Entertainment, Sports, & Media Occupations | 27 | 46 | 19 | 27 | 16 | 21 | 2 | 5 | 1 | 1 | 0 | 0 |
| Art & Design Workers | 27.10 | 15 | 5 | 10 | 4 | 10 | 0 | 0 | 1 | 0 | 0 | 0 |
| Entertainers & Performers, Sports & Related Workers | 27.20 | 18 | 9 | 9 | 7 | 5 | 2 | 3 | 0 | 1 | 0 | 0 |
| Media & Communication Workers | 27.30 | 11 | 4 | 7 | 4 | 6 | 0 | 1 | 0 | 0 | 0 | 0 |
| Media & Communication Equipment Workers | 27.40 | 1 | 1 | 0 | 1 | 0 | 0 | 0 | 0 | 0 | 0 | 0 |
| Healthcare Practitioners & Technical Occupations | 29 | 64 | 12 | 52 | 10 | 39 | 2 | 4 | 0 | 7 | 0 | 2 |
| Health Diagnosing & Treating Practitioners | 29.10 | 31 | 4 | 27 | 3 | 21 | 1 | 2 | 0 | 3 | 0 | 1 |
| Health Technologists & Technicians | 29.20 | 30 | 5 | 25 | 5 | 18 | 0 | 2 | 0 | 4 | 0 | 1 |
| Other Healthcare Practitioners & Technical Occupations | 29.90 | 3 | 3 | 0 | 2 | 0 | 1 | 0 | 0 | 0 | 0 | 0 |
| Healthcare Support Occupations | 31 | 52 | 8 | 44 | 1 | 24 | 5 | 15 | 2 | 4 | 0 | 1 |
| Nursing, Psychiatric, & Home Health Aides | 31.10 | 27 | 5 | 22 | 0 | 11 | 4 | 8 | 1 | 3 | 0 | 0 |
| Occupational & Physical Therapist Assistants & Aides | 31.20 | 1 | 0 | 1 | 0 | 0 | 0 | 1 | 0 | 0 | 0 | 0 |
| Other Healthcare Support Occupations | 31.90 | 23 | 3 | 20 | 1 | 12 | 1 | 6 | 1 | 1 | 0 | 1 |
| Protective Service Occupations | 33 | 11 | 3 | 8 | 3 | 5 | 0 | 1 | 0 | 2 | 0 | 0 |
| Law Enforcement Workers | 33.30 | 2 | 1 | 1 | 1 | 0 | 0 | 0 | 0 | 1 | 0 | 0 |
| Other Protective Service Workers | 33.90 | 9 | 2 | 7 | 2 | 5 | 0 | 1 | 0 | 1 | 0 | 0 |
| Food Preparation & Serving Related Occupations | 35 | 92 | 42 | 50 | 31 | 38 | 7 | 8 | 4 | 4 | 0 | 0 |
| Supervisors of Food Preparation & Serving Workers | 35.10 | 16 | 12 | 4 | 10 | 3 | 1 | 1 | 1 | 0 | 0 | 0 |
| Cooks & Food Preparation Workers | 35.20 | 34 | 18 | 16 | 12 | 12 | 4 | 3 | 2 | 1 | 0 | 0 |
| Food & Beverage Serving Workers | 35.30 | 24 | 6 | 18 | 5 | 14 | 1 | 3 | 0 | 1 | 0 | 0 |
| Other Food Preparation & Serving Related Workers | 35.90 | 17 | 5 | 12 | 3 | 9 | 1 | 1 | 1 | 2 | 0 | 0 |
| Building & Grounds Cleaning & Maintenance Occupations | 37 | 29 | 21 | 8 | 16 | 6 | 1 | 0 | 4 | 2 | 0 | 0 |
| Supervisors of Bldg./Grounds Cleaning & Maintenance Workers | 37.10 | 1 | 1 | 0 | 0 | 0 | 0 | 0 | 1 | 0 | 0 | 0 |
| Building Cleaning & Pest Control Workers | 37.20 | 14 | 8 | 6 | 4 | 4 | 1 | 0 | 3 | 2 | 0 | 0 |
| Grounds Maintenance Workers | 37.30 | 14 | 12 | 2 | 12 | 2 | 0 | 0 | 0 | 0 | 0 | 0 |
| Personal Care & Service Occupations | 39 | 28 | 7 | 21 | 4 | 14 | 1 | 3 | 1 | 4 | 1 | 0 |
| Supervisors of Personal Care & Service Workers | 39.10 | 1 | 0 | 1 | 0 | 1 | 0 | 0 | 0 | 0 | 0 | 0 |
| Animal Care & Service Workers | 39.20 | 3 | 1 | 2 | 1 | 2 | 0 | 0 | 0 | 0 | 0 | 0 |
| Entertainment Attendants & Related Workers | 39.30 | 4 | 3 | 1 | 2 | 1 | 0 | 0 | 0 | 0 | 1 | 0 |
| Personal Appearance Workers | 39.50 | 3 | 0 | 3 | 0 | 2 | 0 | 0 | 0 | 1 | 0 | 0 |
| Other Personal Care & Service Workers | 39.90 | 16 | 2 | 14 | 1 | 8 | 1 | 3 | 0 | 3 | 0 | 0 |
| Sales & Related Occupations | 41 | 142 | 59 | 83 | 46 | 68 | 4 | 8 | 8 | 5 | 1 | 2 |
| Supervisors of Sales Workers | 41.10 | 8 | 3 | 5 | 3 | 3 | 0 | 1 | 0 | 1 | 0 | 0 |
| Retail Sales Workers | 41.20 | 57 | 18 | 39 | 11 | 31 | 1 | 4 | 5 | 3 | 1 | 1 |
| Sales Representatives, Services | 41.30 | 49 | 23 | 26 | 20 | 23 | 2 | 2 | 1 | 0 | 0 | 1 |
| Sales Representatives, Wholesale & Manufacturing | 41.40 | 15 | 8 | 7 | 7 | 6 | 1 | 0 | 0 | 1 | 0 | 0 |
| Other Sales & Related Workers | 41.90 | 12 | 6 | 6 | 5 | 5 | 0 | 1 | 1 | 0 | 0 | 0 |

Connecticut Data for Affirmative Action Plans ~ 2nd Quarter 2017

Connecticut Department of Labor - Office of Research ~ Labor Market Information

| Characteristics of Job Seekers | | | | | | | | Midd | lesex Cou | nty | | |
|---|-------------|----------------------|---------------|-----------------|---------------|-----------------|---------------|-----------------|------------------|--------------------|---------------|--------------|
| Occupation | SOC Code | Total Job Seekers | Total Male | Total Female | White Male | White Female | Black Male | Black Female | Hispanic Male | Hispanic Female | Other Male | Othe Fema |
| Office & Administrative Support Occupations | 43 | 266 | 67 | 199 | 48 | 158 | 8 | 18 | 9 | 17 | 2 | (|
| Supervisors of Office & Administrative Support Workers | 43.10 | 1 | 0 | 1 | 0 | 1 | 0 | 0 | 0 | 0 | 0 | (|
| Financial Clerks | 43.30 | 27 | 3 | 24 | 2 | 18 | 1 | 1 | 0 | 2 | 0 | |
| Information & Record Clerks | 43.40 | 96 | 27 | 69 | 20 | 52 | 3 | 10 | 3 | 7 | 1 | |
| Material Recording, Scheduling, Dispatch/Distribution Workers | 43.50 | 33 | 25 | 8 | 18 | 5 | 2 | 3 | 4 | 0 | 1 | |
| Secretaries & Administrative Assistants | 43.60 | 51 | 3 | 48 | 2 | 39 | 0 | 2 | 1 | 6 | 0 | |
| Other Office & Administrative Support Workers | 43.90 | 57 | 8 | 49 | 6 | 43 | 1 | 2 | 1 | 2 | 0 | : |
| Farming, Fishing, & Forestry Occupations | 45 | 1 | 0 | 1 | 0 | 1 | 0 | 0 | 0 | 0 | 0 | (|
| Agricultural Workers | 45.20 | 1 | 0 | 1 | 0 | 1 | 0 | 0 | 0 | 0 | 0 | (|
| Construction & Extraction Occupations | 47 | 117 | 112 | 5 | 94 | 4 | 6 | 0 | 10 | 0 | 2 | |
| Construction Trades Workers | 47.20 | 91 | 87 | 4 | 72 | 3 | 4 | 0 | 10 | 0 | 1 | |
| Helpers, Construction Trades | 47.30 | 12 | 12 | 0 | 11 | 0 | 1 | 0 | 0 | 0 | 0 | |
| Other Construction & Related Workers | 47.40 | 13 | 12 | 1 | 10 | 1 | 1 | 0 | 0 | 0 | 1 | (|
| Extraction Workers | 47.50 | 1 | 1 | 0 | 1 | 0 | 0 | 0 | 0 | 0 | 0 | (|
| Installation, Maintenance, & Repair Occupations | 49 | 73 | 70 | 3 | 59 | 2 | 5 | 0 | 6 | 1 | 0 | |
| Supervisors of Installation, Maintenance, & Repair Workers | 49.10 | 1 | 1 | 0 | 1 | 0 | 0 | 0 | 0 | 0 | 0 | |
| Electrical & Electronic Equipment Mechanics, Installers | 49.20 | 3 | 3 | 0 | 3 | 0 | 0 | 0 | 0 | 0 | 0 | (|
| Vehicle & Mobile Equipment Mechanics, Installers, Repairers | 49.30 | 17 | 16 | 1 | 14 | 1 | 1 | 0 | 1 | 0 | 0 | (|
| Other Installation, Maintenance & Repair Occupations | 49.90 | 52 | 50 | 2 | 41 | 1 | 4 | 0 | 5 | 1 | 0 | (|
| Production Occupations | 51 | 110 | 90 | 20 | 63 | 16 | 10 | 0 | 14 | 3 | 3 | |
| Supervisors of Production Workers | 51.10 | 4 | 4 | 0 | 4 | 0 | 0 | 0 | 0 | 0 | 0 | |
| Assemblers & Fabricators | 51.20 | 12 | 8 | 4 | 5 | 2 | 1 | 0 | 1 | 2 | 1 | (|
| Food Processing Workers | 51.30 | 5 | 5 | 0 | 4 | 0 | 0 | 0 | 1 | 0 | 0 | (|
| Metal Workers & Plastic Workers | 51.40 | 48 | 44 | 4 | 28 | 2 | 5 | 0 | 9 | 1 | 2 | |
| Printing Workers | 51.50 | 6 | 5 | 1 | 5 | 1 | 0 | 0 | 0 | 0 | 0 | |
| Textile, Apparel, & Furnishings Workers | 51.60 | 4 | 1 | 3 | 0 | 3 | 1 | 0 | 0 | 0 | 0 | |
| Woodworkers | 51.70 | 4 | 4 | 0 | 4 | 0 | 0 | 0 | 0 | 0 | 0 | |
| Plant & System Operators | 51.80 | 3 | 3 | 0 | 3 | 0 | 0 | 0 | 0 | 0 | 0 | |
| Other Production Occupations | 51.90 | 23 | 15 | 8 | 9 | 8 | 3 | 0 | 3 | 0 | 0 | (|
| Transportation & Material Moving Occupations | 53 | 165 | 89 | 76 | 57 | 56 | 13 | 8 | 17 | 9 | 2 | : |
| Motor Vehicle Operators | 53.30 | 116 | 57 | 59 | 37 | 50 | 6 | 5 | 13 | 4 | 1 | |
| Other Transportation Workers | 53.60 | 17 | 10 | 7 | 7 | 4 | 3 | 3 | 0 | 0 | 0 | |
| Material Moving Workers | 53.70 | 29 | 21 | 8 | 13 | 2 | 4 | 0 | 3 | 3 | 1 | |
| | | | | | | | | | | | | |
| Unknown/Unclassifiable Occupations | 99 | 156 | 82 | 74 | 53 | 45 | 17 | 16 | 10 | 11 | 2 | |

| Characteristics of Job Seekers | | | | | | | | New H | Iaven Cou | ınty | | |
|---|-------------|----------------------|---------------|-----------------|---------------|-----------------|---------------|-----------------|------------------|--------------------|---------------|-----------------|
| Occupation | SOC Code | Total Job Seekers | Total Male | Total Female | White Male | White Female | Black Male | Black Female | Hispanic Male | Hispanic Female | Other Male | Other Female |
| Total - All Occupations | 00 | 17,654 | 8,879 | 8,770 | 4,082 | 3,501 | 2,531 | 2,790 | 2,064 | 2,285 | 202 | 194 |
| Management Occupations | 11 | 1,147 | 605 | 541 | 433 | 324 | 89 | 120 | 69 | 90 | 14 | 7 |
| Top Executives | 11.10 | 66 | 49 | 17 | 29 | 9 | 14 | 5 | 6 | 3 | 0 | 0 |
| Advertising, Marketing, Promotions, Public Rel. Occupations | 11.20 | 201 | 127 | 74 | 103 | 54 | 8 | 6 | 11 | 14 | 5 | 0 |
| Operations Specialties Managers | 11.30 | 286 | 126 | 160 | 93 | 96 | 18 | 36 | 9 | 23 | 6 | 5 |
| Other Management Occupations | 11.90 | 589 | 300 | 288 | 206 | 164 | 48 | 73 | 43 | 49 | 3 | 2 |
| usiness & Financial Operations Occupations | 13 | 474 | 232 | 242 | 150 | 152 | 44 | 52 | 27 | 30 | 11 | 8 |
| Business Operations Specialists | 13.10 | 215 | 116 | 99 | 71 | 61 | 27 | 20 | 14 | 15 | 4 | 3 |
| Financial Specialists | 13.20 | 257 | 115 | 142 | 78 | 90 | 17 | 32 | 13 | 15 | 7 | 5 |
| omputer & Mathematical Occupations | 15 | 399 | 317 | 82 | 204 | 51 | 46 | 16 | 46 | 10 | 21 | 5 |
| Computer Specialists | 15.10 | 390 | 311 | 79 | 200 | 49 | 45 | 15 | 46 | 10 | 20 | 5 |
| Mathematical Scientists | 15.20 | 9 | 6 | 3 | 4 | 2 | 1 | 1 | 0 | 0 | 1 | С |
| rchitecture & Engineering Occupations | 17 | 282 | 228 | 54 | 137 | 28 | 35 | 6 | 43 | 16 | 13 | 4 |
| Architects, Surveyors, & Cartographers | 17.10 | 10 | 7 | 3 | 4 | 2 | 0 | 0 | 3 | 1 | 0 | C |
| Engineers | 17.20 | 125 | 106 | 19 | 73 | 12 | 14 | 2 | 10 | 4 | 9 | 1 |
| Drafters, Engineering, & Mapping Technicians | 17.30 | 147 | 115 | 32 | 60 | 14 | 21 | 4 | 30 | 11 | 4 | 3 |
| fe, Physical, & Social Science Occupations | 19 | 136 | 62 | 74 | 36 | 40 | 11 | 14 | 10 | 8 | 5 | 12 |
| Life Scientists | 19.10 | 27 | 12 | 15 | 10 | 10 | 0 | 0 | 1 | 0 | 1 | 5 |
| Physical Scientists | 19.20 | 20 | 13 | 7 | 11 | 4 | 0 | 1 | 1 | 1 | 1 | 1 |
| Social Scientists & Related Workers | 19.30 | 25 | 8 | 17 | 3 | 7 | 3 | 7 | 2 | 2 | 0 | 1 |
| Life, Physical, & Social Science Technicians | 19.40 | 63 | 28 | 35 | 11 | 19 | 8 | 6 | 6 | 5 | 3 | 5 |
| ommunity & Social Services Occupations | 21 | 356 | 105 | 251 | 35 | 83 | 51 | 107 | 16 | 55 | 3 | 6 |
| Counselors, Social Workers, Other Cmmty./Soc. Svcs. Workers | 21.10 | 345 | 101 | 244 | 33 | 81 | 50 | 106 | 15 | 51 | 3 | 6 |
| Religious Workers | 21.20 | 10 | 3 | 7 | 2 | 2 | 1 | 1 | 0 | 4 | 0 | 0 |
| agal Occupations | 23 | 74 | 20 | 54 | 14 | 43 | 4 | 7 | 2 | 3 | 0 | 1 |
| Lawyers, Judges, & Related Workers | 23.10 | 25 | 12 | 13 | 8 | 8 | 3 | 5 | 1 | 0 | 0 | 0 |
| Legal Support Workers | 23.20 | 49 | 8 | 41 | 6 | 35 | 1 | 2 | 1 | 3 | 0 | 1 |
| ducation, Training, & Library Occupations | 25 | 302 | 79 | 223 | 42 | 111 | 23 | 65 | 14 | 41 | 0 | 6 |
| Postsecondary Teachers | 25.10 | 38 | 15 | 23 | 9 | 11 | 1 | 6 | 5 | 6 | 0 | C |
| Primary, Secondary & Special Education Teachers | 25.20 | 59 | 12 | 47 | 4 | 29 | 4 | 9 | 4 | 8 | 0 | 1 |
| Other Teachers & Instructors | 25.30 | 90 | 28 | 62 | 19 | 37 | 5 | 16 | 4 | 6 | 0 | 3 |
| Librarians, Curators, & Archivists | 25.40 | 8 | 5 | 3 | 5 | 2 | 0 | 0 | 0 | 1 | 0 | C |
| Other Education, Training, & Library Occupations | 25.90 | 104 | 18 | 86 | 5 | 32 | 12 | 33 | 1 | 19 | 0 | 2 |

| naracteristics of Job Seekers | | | | | | | | New H | Haven Cou | inty | | |
|--|-------------|----------------------|---------------|-----------------|---------------|-----------------|---------------|-----------------|------------------|--------------------|---------------|------------|
| Occupation | SOC Code | Total Job Seekers | Total Male | Total Female | White Male | White Female | Black Male | Black Female | Hispanic Male | Hispanic Female | Other Male | Otł Fen |
| , Design, Entertainment, Sports, & Media Occupations | 27 | 229 | 127 | 102 | 84 | 65 | 24 | 20 | 17 | 15 | 2 | |
| rt & Design Workers | 27.10 | 76 | 44 | 32 | 29 | 23 | 8 | 3 | 7 | 6 | 0 | |
| ntertainers & Performers, Sports & Related Workers | 27.20 | 70 | 35 | 35 | 19 | 17 | 8 | 12 | 6 | 6 | 2 | |
| ledia & Communication Workers | 27.30 | 55 | 30 | 25 | 21 | 20 | 6 | 2 | 3 | 1 | 0 | |
| ledia & Communication Equipment Workers | 27.40 | 26 | 16 | 10 | 13 | 5 | 2 | 3 | 1 | 2 | 0 | |
| Ithcare Practitioners & Technical Occupations | 29 | 491 | 91 | 400 | 45 | 196 | 25 | 118 | 17 | 80 | 4 | |
| ealth Diagnosing & Treating Practitioners | 29.10 | 181 | 33 | 148 | 16 | 93 | 8 | 30 | 7 | 23 | 2 | |
| ealth Technologists & Technicians | 29.20 | 276 | 50 | 226 | 26 | 95 | 13 | 75 | 10 | 52 | 1 | |
| ther Healthcare Practitioners & Technical Occupations | 29.90 | 34 | 8 | 26 | 3 | 8 | 4 | 13 | 0 | 5 | 1 | |
| thcare Support Occupations | 31 | 1,054 | 109 | 945 | 28 | 219 | 58 | 450 | 22 | 263 | 1 | |
| ursing, Psychiatric, & Home Health Aides | 31.10 | 709 | 71 | 638 | 17 | 115 | 41 | 356 | 13 | 159 | 0 | |
| ccupational & Physical Therapist Assistants & Aides | 31.20 | 17 | 6 | 11 | 2 | 8 | 2 | 1 | 2 | 2 | 0 | |
| ther Healthcare Support Occupations | 31.90 | 325 | 31 | 294 | 9 | 96 | 14 | 93 | 7 | 100 | 1 | |
| ective Service Occupations | 33 | 215 | 157 | 58 | 74 | 26 | 51 | 23 | 28 | 8 | 4 | |
| rst-Line Supervisors/Mgrs. of Protective Service Workers | 33.10 | 1 | 0 | 1 | 0 | 0 | 0 | 0 | 0 | 1 | 0 | |
| ire Fighting & Prevention Workers | 33.20 | 4 | 4 | 0 | 1 | 0 | 2 | 0 | 1 | 0 | 0 | |
| aw Enforcement Workers | 33.30 | 34 | 30 | 4 | 21 | 2 | 5 | 2 | 3 | 0 | 1 | |
| ther Protective Service Workers | 33.90 | 176 | 123 | 53 | 52 | 24 | 44 | 21 | 24 | 7 | 3 | |
| d Preparation & Serving Related Occupations | 35 | 877 | 461 | 416 | 142 | 199 | 216 | 132 | 98 | 76 | 5 | |
| upervisors of Food Preparation & Serving Workers | 35.10 | 83 | 60 | 23 | 32 | 9 | 23 | 8 | 5 | 5 | 0 | |
| ooks & Food Preparation Workers | 35.20 | 354 | 222 | 132 | 54 | 58 | 113 | 43 | 53 | 27 | 2 | |
| ood & Beverage Serving Workers | 35.30 | 261 | 81 | 180 | 31 | 94 | 30 | 51 | 18 | 32 | 2 | |
| ther Food Preparation & Serving Related Workers | 35.90 | 178 | 98 | 80 | 25 | 37 | 50 | 30 | 22 | 12 | 1 | |
| ding & Grounds Cleaning & Maintenance Occupations | 37 | 325 | 243 | 81 | 85 | 26 | 68 | 28 | 87 | 24 | 3 | |
| upervisors of Bldg./Grounds Cleaning & Maintenance Workers | 37.10 | 11 | 10 | 1 | 5 | 1 | 1 | 0 | 4 | 0 | 0 | |
| uilding Cleaning & Pest Control Workers | 37.20 | 165 | 96 | 69 | 23 | 20 | 40 | 23 | 31 | 23 | 2 | |
| rounds Maintenance Workers | 37.30 | 149 | 137 | 11 | 57 | 5 | 27 | 5 | 52 | 1 | 1 | |
| onal Care & Service Occupations | 39 | 367 | 70 | 297 | 18 | 92 | 31 | 116 | 19 | 83 | 2 | |
| upervisors of Personal Care & Service Workers | 39.10 | 3 | 0 | 3 | 0 | 2 | 0 | 1 | 0 | 0 | 0 | |
| nimal Care & Service Workers | 39.20 | 3 | 0 | 3 | 0 | 2 | 0 | 0 | 0 | 1 | 0 | |
| ntertainment Attendants & Related Workers | 39.30 | 16 | 10 | 6 | 4 | 3 | 3 | 0 | 3 | 2 | 0 | |
| uneral Service Workers | 39.40 | 3 | 2 | 1 | 2 | 1 | 0 | 0 | 0 | 0 | 0 | |
| ersonal Appearance Workers | 39.50 | 45 | 10 | 35 | 1 | 16 | 3 | 9 | 6 | 8 | 0 | |
| ransportation, Tourism, & Lodging Attendants | 39.60 | 3 | 2 | 1 | 0 | 0 | 2 | 0 | 0 | 1 | 0 | |
| ther Personal Care & Service Workers | 39.90 | 290 | 44 | 246 | 11 | 67 | 21 | 106 | 10 | 70 | 2 | |

| Characteristics of Job Seekers | | | | | | | | New H | Iaven Cou | inty | | |
|---|-------------|----------------------|---------------|-----------------|---------------|-----------------|---------------|-----------------|------------------|--------------------|---------------|----------------|
| Occupation | SOC Code | Total Job Seekers | Total Male | Total Female | White Male | White Female | Black Male | Black Female | Hispanic Male | Hispanic Female | Other Male | Other Femal |
| les & Related Occupations | 41 | 1,222 | 511 | 711 | 277 | 273 | 132 | 226 | 92 | 201 | 10 | 11 |
| Supervisors of Sales Workers | 41.10 | 77 | 38 | 39 | 20 | 22 | 11 | 10 | 6 | 7 | 1 | 0 |
| Retail Sales Workers | 41.20 | 759 | 230 | 529 | 82 | 166 | 82 | 193 | 59 | 162 | 7 | 8 |
| Sales Representatives, Services | 41.30 | 193 | 122 | 71 | 83 | 43 | 23 | 10 | 14 | 16 | 2 | 2 |
| Sales Representatives, Wholesale & Manufacturing | 41.40 | 95 | 68 | 27 | 54 | 21 | 8 | 1 | 6 | 4 | 0 | 1 |
| Other Sales & Related Workers | 41.90 | 95 | 52 | 43 | 37 | 20 | 8 | 12 | 7 | 11 | 0 | C |
| fice & Administrative Support Occupations | 43 | 2,374 | 750 | 1,624 | 286 | 803 | 279 | 457 | 162 | 331 | 23 | 33 |
| Supervisors of Office & Administrative Support Workers | 43.10 | 34 | 6 | 28 | 0 | 17 | 1 | 6 | 5 | 4 | 0 | 1 |
| Communications Equipment Operators | 43.20 | 6 | 1 | 5 | 1 | 3 | 0 | 1 | 0 | 1 | 0 | C |
| Financial Clerks | 43.30 | 191 | 44 | 147 | 25 | 93 | 10 | 27 | 4 | 23 | 5 | 4 |
| Information & Record Clerks | 43.40 | 898 | 208 | 690 | 92 | 284 | 70 | 239 | 37 | 158 | 9 | ç |
| Material Recording, Scheduling, Dispatch/Distribution Workers | 43.50 | 543 | 417 | 126 | 130 | 39 | 181 | 38 | 99 | 45 | 7 | 4 |
| Secretaries & Administrative Assistants | 43.60 | 325 | 16 | 309 | 9 | 175 | 4 | 75 | 3 | 51 | 0 | 8 |
| Other Office & Administrative Support Workers | 43.90 | 369 | 57 | 312 | 29 | 188 | 13 | 70 | 13 | 47 | 2 | 7 |
| rming, Fishing, & Forestry Occupations | 45 | 17 | 12 | 5 | 8 | 2 | 0 | 0 | 4 | 3 | 0 | 0 |
| Supervisors of Farming, Fishing, & Forestry Workers | 45.10 | 1 | 1 | 0 | 1 | 0 | 0 | 0 | 0 | 0 | 0 | C |
| Agricultural Workers | 45.20 | 13 | 8 | 5 | 6 | 2 | 0 | 0 | 2 | 3 | 0 | C |
| Fishing & Hunting Workers | 45.30 | 2 | 2 | 0 | 1 | 0 | 0 | 0 | 1 | 0 | 0 | (|
| Forest, Conservation, & Logging Workers | 45.40 | 1 | 1 | 0 | 0 | 0 | 0 | 0 | 1 | 0 | 0 | 0 |
| onstruction & Extraction Occupations | 47 | 1,176 | 1,116 | 60 | 629 | 21 | 223 | 17 | 254 | 21 | 10 | 1 |
| Supervisors of Construction & Extraction Workers | 47.10 | 14 | 14 | 0 | 8 | 0 | 3 | 0 | 1 | 0 | 2 | (|
| Construction Trades Workers | 47.20 | 870 | 825 | 45 | 468 | 17 | 165 | 12 | 187 | 15 | 5 | 1 |
| Helpers, Construction Trades | 47.30 | 138 | 132 | 6 | 66 | 2 | 22 | 2 | 42 | 2 | 2 | (|
| Other Construction & Related Workers | 47.40 | 140 | 134 | 6 | 82 | 1 | 30 | 3 | 21 | 2 | 1 | (|
| Extraction Workers | 47.50 | 13 | 10 | 3 | 5 | 1 | 3 | 0 | 2 | 2 | 0 | (|
| stallation, Maintenance, & Repair Occupations | 49 | 548 | 513 | 34 | 251 | 9 | 99 | 14 | 158 | 11 | 5 | (|
| Supervisors of Installation, Maintenance, & Repair Workers | 49.10 | 2 | 2 | 0 | 2 | 0 | 0 | 0 | 0 | 0 | 0 | (|
| Electrical & Electronic Equipment Mechanics, Installers | 49.20 | 54 | 48 | 5 | 29 | 1 | 3 | 4 | 15 | 0 | 1 | C |
| Vehicle & Mobile Equipment Mechanics, Installers, Repairers | 49.30 | 147 | 140 | 7 | 73 | 1 | 19 | 3 | 47 | 3 | 1 | (|
| Other Installation, Maintenance & Repair Occupations | 49.90 | 344 | 322 | 22 | 146 | 7 | 77 | 7 | 96 | 8 | 3 | (|

| Characteristics of Job Seekers | | | | | | | | New H | laven Cou | inty | | |
|--|-------------|----------------------|---------------|-----------------|---------------|-----------------|---------------|-----------------|------------------|--------------------|---------------|--------------|
| Occupation | SOC Code | Total Job Seekers | Total Male | Total Female | White Male | White Female | Black Male | Black Female | Hispanic Male | Hispanic Female | Other Male | Othe Fema |
| roduction Occupations | 51 | 1,074 | 679 | 394 | 263 | 97 | 151 | 61 | 242 | 209 | 23 | 27 |
| Supervisors of Production Workers | 51.10 | 21 | 16 | 5 | 9 | 1 | 1 | 2 | 6 | 2 | 0 | C |
| Assemblers & Fabricators | 51.20 | 251 | 96 | 155 | 34 | 30 | 17 | 21 | 40 | 90 | 5 | 14 |
| Food Processing Workers | 51.30 | 48 | 31 | 17 | 8 | 6 | 11 | 7 | 12 | 4 | 0 | (|
| Metal Workers & Plastic Workers | 51.40 | 384 | 313 | 71 | 135 | 19 | 64 | 11 | 106 | 39 | 8 | 2 |
| Printing Workers | 51.50 | 19 | 12 | 7 | 10 | 5 | 0 | 0 | 1 | 2 | 1 | (|
| Textile, Apparel, & Furnishings Workers | 51.60 | 38 | 13 | 25 | 4 | 7 | 3 | 5 | 6 | 10 | 0 | 3 |
| Woodworkers | 51.70 | 15 | 14 | 1 | 9 | 1 | 3 | 0 | 2 | 0 | 0 | (|
| Plant & System Operators | 51.80 | 7 | 7 | 0 | 4 | 0 | 1 | 0 | 2 | 0 | 0 | C |
| Other Production Occupations | 51.90 | 290 | 177 | 112 | 50 | 28 | 51 | 15 | 67 | 61 | 9 | 8 |
| ransportation & Material Moving Occupations | 53 | 1,837 | 1,201 | 635 | 437 | 241 | 408 | 120 | 335 | 271 | 21 | |
| Supervisors of Transportation & Material Moving Workers | 53.10 | 12 | 10 | 2 | 5 | 2 | 3 | 0 | 1 | 0 | 1 | (|
| Air Transportation Workers | 53.20 | 4 | 1 | 3 | 0 | 3 | 1 | 0 | 0 | 0 | 0 | (|
| Motor Vehicle Operators | 53.30 | 1,066 | 653 | 413 | 281 | 179 | 180 | 73 | 177 | 160 | 15 | 1 |
| Rail Transportation Workers | 53.40 | 9 | 7 | 2 | 2 | 0 | 3 | 1 | 2 | 1 | 0 | C |
| Water Transportation Workers | 53.50 | 2 | 2 | 0 | 0 | 0 | 0 | 0 | 2 | 0 | 0 | C |
| Other Transportation Workers | 53.60 | 122 | 83 | 39 | 26 | 20 | 38 | 10 | 17 | 9 | 2 | C |
| Material Moving Workers | 53.70 | 611 | 439 | 171 | 119 | 37 | 181 | 36 | 136 | 96 | 3 | 2 |
| lilitary Specific Occupations | 55 | 14 | 10 | 4 | 7 | 1 | 1 | 1 | 1 | 2 | 1 | (|
| Military Officer Special & Tactical Operations Leaders/Mgrs. | 55.10 | 2 | 1 | 1 | 1 | 0 | 0 | 0 | 0 | 1 | 0 | (|
| First-Line Enlisted Military Supervisors/Managers | 55.20 | 2 | 2 | 0 | 1 | 0 | 1 | 0 | 0 | 0 | 0 | (|
| Military Enlisted Tactical Operations & Air/Weapon | 55.30 | 9 | 7 | 2 | 5 | 1 | 0 | 0 | 1 | 1 | 1 | (|
| nknown/Unclassifiable Occupations | 99 | 2,664 | 1,181 | 1,483 | 397 | 399 | 462 | 620 | 301 | 434 | 21 | 3 |
| Unknown/Unclassifiable Occupations | 99.90 | 2,664 | 1,181 | 1,483 | 397 | 399 | 462 | 620 | 301 | 434 | 21 | 3 |

| Characteristics of Job Seekers | | | | | | | | New L | ondon Co | unty | | |
|---|-------------|----------------------|---------------|-----------------|---------------|-----------------|---------------|-----------------|------------------|--------------------|---------------|-----------------|
| Occupation | SOC Code | Total Job Seekers | Total Male | Total Female | White Male | White Female | Black Male | Black Female | Hispanic Male | Hispanic Female | Other Male | Other Female |
| Total - All Occupations | 00 | 5,588 | 2,836 | 2,747 | 1,887 | 1,760 | 448 | 422 | 415 | 477 | 86 | 88 |
| Management Occupations | 11 | 347 | 162 | 185 | 133 | 144 | 5 | 19 | 17 | 15 | 7 | 7 |
| Top Executives | 11.10 | 32 | 16 | 16 | 12 | 12 | 1 | 1 | 2 | 2 | 1 | 1 |
| Advertising, Marketing, Promotions, Public Rel. Occupations | 11.20 | 46 | 26 | 20 | 24 | 16 | 1 | 3 | 0 | 1 | 1 | 0 |
| Operations Specialties Managers | 11.30 | 93 | 41 | 52 | 32 | 40 | 1 | 5 | 5 | 6 | 3 | 1 |
| Other Management Occupations | 11.90 | 174 | 78 | 96 | 65 | 75 | 2 | 10 | 9 | 6 | 2 | 5 |
| Business & Financial Operations Occupations | 13 | 142 | 63 | 79 | 50 | 63 | 7 | 6 | 3 | 7 | 3 | 3 |
| Business Operations Specialists | 13.10 | 69 | 31 | 38 | 22 | 31 | 5 | 3 | 2 | 4 | 2 | 0 |
| Financial Specialists | 13.20 | 73 | 32 | 41 | 28 | 32 | 2 | 3 | 1 | 3 | 1 | 3 |
| Computer & Mathematical Occupations | 15 | 94 | 74 | 20 | 54 | 15 | 7 | 4 | 8 | 1 | 5 | 0 |
| Computer Specialists | 15.10 | 88 | 71 | 17 | 51 | 12 | 7 | 4 | 8 | 1 | 5 | 0 |
| Mathematical Scientists | 15.20 | 6 | 3 | 3 | 3 | 3 | 0 | 0 | 0 | 0 | 0 | 0 |
| Architecture & Engineering Occupations | 17 | 155 | 136 | 18 | 101 | 14 | 14 | 1 | 18 | 1 | 3 | 2 |
| Architects, Surveyors, & Cartographers | 17.10 | 4 | 4 | 0 | 3 | 0 | 1 | 0 | 0 | 0 | 0 | 0 |
| Engineers | 17.20 | 52 | 47 | 5 | 39 | 4 | 3 | 1 | 3 | 0 | 2 | 0 |
| Drafters, Engineering, & Mapping Technicians | 17.30 | 99 | 85 | 13 | 59 | 10 | 10 | 0 | 15 | 1 | 1 | 2 |
| Life, Physical, & Social Science Occupations | 19 | 49 | 29 | 20 | 25 | 15 | 2 | 0 | 1 | 3 | 1 | 2 |
| Life Scientists | 19.10 | 21 | 13 | 8 | 11 | 5 | 1 | 0 | 1 | 1 | 0 | 2 |
| Physical Scientists | 19.20 | 6 | 2 | 4 | 1 | 4 | 0 | 0 | 0 | 0 | 1 | 0 |
| Social Scientists & Related Workers | 19.30 | 1 | 0 | 1 | 0 | 1 | 0 | 0 | 0 | 0 | 0 | 0 |
| Life, Physical, & Social Science Technicians | 19.40 | 21 | 14 | 7 | 13 | 5 | 1 | 0 | 0 | 2 | 0 | 0 |
| Community & Social Services Occupations | 21 | 125 | 34 | 91 | 22 | 54 | 8 | 17 | 3 | 19 | 1 | 1 |
| Counselors, Social Workers, Other Cmmty./Soc. Svcs. Workers | 21.10 | 125 | 34 | 91 | 22 | 54 | 8 | 17 | 3 | 19 | 1 | 1 |
| Legal Occupations | 23 | 19 | 6 | 13 | 3 | 8 | 1 | 3 | 2 | 1 | 0 | 1 |
| Lawyers, Judges, & Related Workers | 23.10 | 4 | 2 | 2 | 0 | 1 | 1 | 0 | 1 | 0 | 0 | 1 |
| Legal Support Workers | 23.20 | 15 | 4 | 11 | 3 | 7 | 0 | 3 | 1 | 1 | 0 | 0 |
| Education, Training, & Library Occupations | 25 | 109 | 24 | 85 | 17 | 63 | 4 | 9 | 2 | 11 | 1 | 2 |
| Postsecondary Teachers | 25.10 | 10 | 2 | 8 | 1 | 6 | 1 | 1 | 0 | 1 | 0 | 0 |
| Primary, Secondary & Special Education Teachers | 25.20 | 23 | 4 | 19 | 4 | 16 | 0 | 2 | 0 | 1 | 0 | 0 |
| Other Teachers & Instructors | 25.30 | 28 | 10 | 18 | 9 | 14 | 1 | 1 | 0 | 1 | 0 | 2 |
| Librarians, Curators, & Archivists | 25.40 | 4 | 2 | 2 | 0 | 2 | 0 | 0 | 1 | 0 | 1 | 0 |
| Other Education, Training, & Library Occupations | 25.90 | 42 | 6 | 36 | 3 | 24 | 2 | 5 | 1 | 7 | 0 | 0 |

| Characteristics of Job Seekers | | | | | | | | New L | ondon Co | unty | | |
|---|-------------|----------------------|---------------|-----------------|---------------|-----------------|---------------|-----------------|------------------|--------------------|---------------|----------------|
| Occupation | SOC Code | Total Job Seekers | Total Male | Total Female | White Male | White Female | Black Male | Black Female | Hispanic Male | Hispanic Female | Other Male | Other Femal |
| Arts, Design, Entertainment, Sports, & Media Occupations | 27 | 74 | 41 | 33 | 31 | 29 | 4 | 1 | 4 | 3 | 2 | 0 |
| Art & Design Workers | 27.10 | 29 | 11 | 18 | 8 | 17 | 0 | 0 | 2 | 1 | 1 | 0 |
| Entertainers & Performers, Sports & Related Workers | 27.20 | 22 | 17 | 5 | 13 | 4 | 3 | 0 | 0 | 1 | 1 | C |
| Media & Communication Workers | 27.30 | 11 | 7 | 4 | 6 | 3 | 0 | 0 | 1 | 1 | 0 | C |
| Media & Communication Equipment Workers | 27.40 | 12 | 6 | 6 | 4 | 5 | 1 | 1 | 1 | 0 | 0 | 0 |
| Healthcare Practitioners & Technical Occupations | 29 | 142 | 16 | 126 | 10 | 96 | 2 | 10 | 4 | 20 | 0 | 0 |
| Health Diagnosing & Treating Practitioners | 29.10 | 54 | 6 | 48 | 3 | 39 | 0 | 3 | 3 | 6 | 0 | 0 |
| Health Technologists & Technicians | 29.20 | 80 | 8 | 72 | 6 | 52 | 1 | 6 | 1 | 14 | 0 | 0 |
| Other Healthcare Practitioners & Technical Occupations | 29.90 | 8 | 2 | 6 | 1 | 5 | 1 | 1 | 0 | 0 | 0 | 0 |
| Healthcare Support Occupations | 31 | 279 | 22 | 257 | 9 | 139 | 8 | 58 | 5 | 51 | 0 | 9 |
| Nursing, Psychiatric, & Home Health Aides | 31.10 | 175 | 10 | 165 | 6 | 80 | 3 | 46 | 1 | 33 | 0 | 6 |
| Occupational & Physical Therapist Assistants & Aides | 31.20 | 3 | 1 | 2 | 0 | 1 | 0 | 1 | 1 | 0 | 0 | 0 |
| Other Healthcare Support Occupations | 31.90 | 99 | 11 | 88 | 3 | 57 | 5 | 11 | 3 | 17 | 0 | 3 |
| Protective Service Occupations | 33 | 60 | 45 | 15 | 29 | 10 | 6 | 1 | 10 | 3 | 0 | 1 |
| Fire Fighting & Prevention Workers | 33.20 | 4 | 4 | 0 | 3 | 0 | 0 | 0 | 1 | 0 | 0 | 0 |
| Law Enforcement Workers | 33.30 | 10 | 8 | 2 | 6 | 1 | 0 | 0 | 2 | 1 | 0 | 0 |
| Other Protective Service Workers | 33.90 | 46 | 33 | 13 | 20 | 9 | 6 | 1 | 7 | 2 | 0 | 1 |
| Food Preparation & Serving Related Occupations | 35 | 349 | 172 | 177 | 86 | 127 | 49 | 20 | 32 | 19 | 5 | 11 |
| Supervisors of Food Preparation & Serving Workers | 35.10 | 40 | 28 | 12 | 19 | 7 | 5 | 2 | 4 | 1 | 0 | 2 |
| Cooks & Food Preparation Workers | 35.20 | 118 | 79 | 39 | 31 | 28 | 28 | 5 | 18 | 4 | 2 | 2 |
| Food & Beverage Serving Workers | 35.30 | 139 | 36 | 103 | 22 | 77 | 6 | 7 | 6 | 13 | 2 | 6 |
| Other Food Preparation & Serving Related Workers | 35.90 | 50 | 27 | 23 | 12 | 15 | 10 | 6 | 4 | 1 | 1 | 1 |
| Building & Grounds Cleaning & Maintenance Occupations | 37 | 137 | 78 | 59 | 49 | 22 | 14 | 15 | 14 | 22 | 1 | 0 |
| Supervisors of Bldg./Grounds Cleaning & Maintenance Workers | 37.10 | 14 | 8 | 6 | 6 | 3 | 1 | 1 | 1 | 2 | 0 | 0 |
| Building Cleaning & Pest Control Workers | 37.20 | 82 | 32 | 50 | 16 | 17 | 11 | 14 | 5 | 19 | 0 | 0 |
| Grounds Maintenance Workers | 37.30 | 39 | 38 | 1 | 27 | 1 | 2 | 0 | 8 | 0 | 1 | 0 |
| Personal Care & Service Occupations | 39 | 138 | 44 | 94 | 14 | 40 | 10 | 18 | 14 | 27 | 6 | 9 |
| Supervisors of Personal Care & Service Workers | 39.10 | 2 | 2 | 0 | 1 | 0 | 0 | 0 | 0 | 0 | 1 | 0 |
| Animal Care & Service Workers | 39.20 | 4 | 2 | 2 | 2 | 1 | 0 | 0 | 0 | 0 | 0 | 1 |
| Entertainment Attendants & Related Workers | 39.30 | 40 | 20 | 20 | 6 | 5 | 3 | 3 | 7 | 7 | 4 | 5 |
| Personal Appearance Workers | 39.50 | 16 | 3 | 13 | 1 | 6 | 0 | 2 | 1 | 4 | 1 | 1 |
| Transportation, Tourism, & Lodging Attendants | 39.60 | 2 | 0 | 2 | 0 | 1 | 0 | 0 | 0 | 1 | 0 | (|
| Other Personal Care & Service Workers | 39.90 | 73 | 16 | 57 | 4 | 27 | 6 | 13 | 6 | 15 | 0 | 2 |

| Characteristics of Job Seekers | | | | | | | | New L | ondon Co | unty | | |
|---|-------------|----------------------|---------------|-----------------|---------------|-----------------|---------------|-----------------|------------------|--------------------|---------------|-----------------|
| Occupation | SOC Code | Total Job Seekers | Total Male | Total Female | White Male | White Female | Black Male | Black Female | Hispanic Male | Hispanic Female | Other Male | Other Female |
| Sales & Related Occupations | 41 | 356 | 151 | 205 | 102 | 127 | 23 | 31 | 16 | 39 | 10 | 8 |
| Supervisors of Sales Workers | 41.10 | 22 | 14 | 8 | 12 | 7 | 1 | 0 | 1 | 0 | 0 | 1 |
| Retail Sales Workers | 41.20 | 234 | 72 | 162 | 43 | 94 | 11 | 30 | 12 | 35 | 6 | 3 |
| Sales Representatives, Services | 41.30 | 54 | 34 | 20 | 29 | 14 | 4 | 1 | 1 | 3 | 0 | 2 |
| Sales Representatives, Wholesale & Manufacturing | 41.40 | 18 | 14 | 4 | 6 | 3 | 4 | 0 | 2 | 1 | 2 | 0 |
| Other Sales & Related Workers | 41.90 | 26 | 16 | 10 | 11 | 8 | 3 | 0 | 0 | 0 | 2 | 2 |
| Office & Administrative Support Occupations | 43 | 603 | 163 | 440 | 92 | 312 | 41 | 42 | 28 | 70 | 2 | 16 |
| Supervisors of Office & Administrative Support Workers | 43.10 | 4 | 1 | 3 | 1 | 3 | 0 | 0 | 0 | 0 | 0 | 0 |
| Communications Equipment Operators | 43.20 | 1 | 0 | 1 | 0 | 1 | 0 | 0 | 0 | 0 | 0 | 0 |
| Financial Clerks | 43.30 | 50 | 8 | 42 | 7 | 28 | 0 | 5 | 1 | 5 | 0 | 4 |
| Information & Record Clerks | 43.40 | 218 | 51 | 167 | 27 | 110 | 15 | 23 | 9 | 28 | 0 | 6 |
| Material Recording, Scheduling, Dispatch/Distribution Workers | 43.50 | 107 | 80 | 27 | 41 | 15 | 21 | 4 | 17 | 7 | 1 | 1 |
| Secretaries & Administrative Assistants | 43.60 | 106 | 5 | 101 | 3 | 81 | 1 | 3 | 1 | 13 | 0 | 4 |
| Other Office & Administrative Support Workers | 43.90 | 117 | 18 | 99 | 13 | 74 | 4 | 7 | 0 | 17 | 1 | 1 |
| Farming, Fishing, & Forestry Occupations | 45 | 11 | 10 | 1 | 7 | 1 | 1 | 0 | 2 | 0 | 0 | 0 |
| Supervisors of Farming, Fishing, & Forestry Workers | 45.10 | 1 | 0 | 1 | 0 | 1 | 0 | 0 | 0 | 0 | 0 | 0 |
| Agricultural Workers | 45.20 | 6 | 6 | 0 | 4 | 0 | 1 | 0 | 1 | 0 | 0 | 0 |
| Fishing & Hunting Workers | 45.30 | 1 | 1 | 0 | 0 | 0 | 0 | 0 | 1 | 0 | 0 | 0 |
| Forest, Conservation, & Logging Workers | 45.40 | 3 | 3 | 0 | 3 | 0 | 0 | 0 | 0 | 0 | 0 | 0 |
| Construction & Extraction Occupations | 47 | 420 | 399 | 20 | 314 | 14 | 41 | 2 | 40 | 4 | 4 | 0 |
| Supervisors of Construction & Extraction Workers | 47.10 | 9 | 9 | 0 | 7 | 0 | 1 | 0 | 1 | 0 | 0 | 0 |
| Construction Trades Workers | 47.20 | 319 | 302 | 16 | 240 | 11 | 28 | 1 | 32 | 4 | 2 | 0 |
| Helpers, Construction Trades | 47.30 | 55 | 52 | 3 | 40 | 2 | 7 | 1 | 5 | 0 | 0 | 0 |
| Other Construction & Related Workers | 47.40 | 35 | 34 | 1 | 26 | 1 | 4 | 0 | 2 | 0 | 2 | 0 |
| Extraction Workers | 47.50 | 2 | 2 | 0 | 1 | 0 | 1 | 0 | 0 | 0 | 0 | 0 |
| Installation, Maintenance, & Repair Occupations | 49 | 170 | 165 | 5 | 114 | 3 | 17 | 0 | 30 | 2 | 4 | 0 |
| Supervisors of Installation, Maintenance, & Repair Workers | 49.10 | 6 | 6 | 0 | 5 | 0 | 0 | 0 | 1 | 0 | 0 | 0 |
| Electrical & Electronic Equipment Mechanics, Installers | 49.20 | 18 | 18 | 0 | 11 | 0 | 4 | 0 | 3 | 0 | 0 | 0 |
| Vehicle & Mobile Equipment Mechanics, Installers, Repairers | 49.30 | 46 | 45 | 1 | 31 | 1 | 2 | 0 | 11 | 0 | 1 | 0 |
| Other Installation, Maintenance & Repair Occupations | 49.90 | 100 | 96 | 4 | 67 | 2 | 11 | 0 | 15 | 2 | 3 | 0 |

| Characteristics of Job Seekers | | | | | | | | New L | ondon Co | unty | | |
|--|-------------|----------------------|---------------|-----------------|---------------|-----------------|---------------|-----------------|------------------|--------------------|---------------|----------------|
| Occupation | SOC Code | Total Job Seekers | Total Male | Total Female | White Male | White Female | Black Male | Black Female | Hispanic Male | Hispanic Female | Other Male | Other Femal |
| Production Occupations | 51 | 305 | 246 | 57 | 162 | 25 | 23 | 8 | 49 | 20 | 12 | 4 |
| Supervisors of Production Workers | 51.10 | 12 | 11 | 1 | 8 | 1 | 0 | 0 | 3 | 0 | 0 | 0 |
| Assemblers & Fabricators | 51.20 | 33 | 19 | 14 | 9 | 5 | 3 | 1 | 6 | 6 | 1 | 2 |
| Food Processing Workers | 51.30 | 11 | 2 | 9 | 1 | 4 | 1 | 1 | 0 | 4 | 0 | 0 |
| Metal Workers & Plastic Workers | 51.40 | 152 | 136 | 14 | 93 | 6 | 14 | 1 | 23 | 6 | 6 | 1 |
| Printing Workers | 51.50 | 7 | 6 | 1 | 6 | 1 | 0 | 0 | 0 | 0 | 0 | 0 |
| Textile, Apparel, & Furnishings Workers | 51.60 | 6 | 3 | 3 | 0 | 2 | 0 | 1 | 2 | 0 | 1 | 0 |
| Woodworkers | 51.70 | 4 | 4 | 0 | 3 | 0 | 0 | 0 | 1 | 0 | 0 | 0 |
| Plant & System Operators | 51.80 | 11 | 11 | 0 | 10 | 0 | 0 | 0 | 1 | 0 | 0 | 0 |
| Other Production Occupations | 51.90 | 69 | 54 | 15 | 32 | 6 | 5 | 4 | 13 | 4 | 4 | 1 |
| Transportation & Material Moving Occupations | 53 | 453 | 285 | 168 | 184 | 132 | 41 | 15 | 53 | 20 | 7 | 1 |
| Supervisors of Transportation & Material Moving Workers | 53.10 | 2 | 2 | 0 | 2 | 0 | 0 | 0 | 0 | 0 | 0 | 0 |
| Air Transportation Workers | 53.20 | 3 | 2 | 1 | 1 | 0 | 1 | 0 | 0 | 1 | 0 | 0 |
| Motor Vehicle Operators | 53.30 | 284 | 145 | 139 | 97 | 116 | 20 | 11 | 23 | 11 | 5 | 1 |
| Water Transportation Workers | 53.50 | 8 | 8 | 0 | 8 | 0 | 0 | 0 | 0 | 0 | 0 | 0 |
| Other Transportation Workers | 53.60 | 28 | 18 | 10 | 13 | 7 | 0 | 1 | 5 | 2 | 0 | 0 |
| Material Moving Workers | 53.70 | 126 | 108 | 18 | 63 | 9 | 20 | 3 | 24 | 6 | 1 | 0 |
| Military Specific Occupations | 55 | 14 | 10 | 4 | 9 | 2 | 1 | 1 | 0 | 1 | 0 | 0 |
| Military Officer Special & Tactical Operations Leaders/Mgrs. | 55.10 | 1 | 0 | 1 | 0 | 0 | 0 | 1 | 0 | 0 | 0 | 0 |
| Military Enlisted Tactical Operations & Air/Weapon | 55.30 | 12 | 9 | 3 | 8 | 2 | 1 | 0 | 0 | 1 | 0 | 0 |
| Unknown/Unclassifiable Occupations | 99 | 1,037 | 461 | 575 | 270 | 305 | 119 | 141 | 60 | 118 | 12 | 11 |
| Unknown/Unclassifiable Occupations | 99.90 | 1,037 | 461 | 575 | 270 | 305 | 119 | 141 | 60 | 118 | 12 | 11 |

| Characteristics of Job Seekers | | | | | | | | Toll | and Coun | ty | | |
|---|-------------|----------------------|---------------|-----------------|---------------|-----------------|---------------|-----------------|------------------|--------------------|---------------|----------------|
| Occupation | SOC Code | Total Job Seekers | Total Male | Total Female | White Male | White Female | Black Male | Black Female | Hispanic Male | Hispanic Female | Other Male | Other Femal |
| Total - All Occupations | 00 | 1,784 | 945 | 838 | 822 | 713 | 43 | 54 | 56 | 51 | 24 | 20 |
| Management Occupations | 11 | 134 | 66 | 68 | 60 | 61 | 2 | 1 | 4 | 4 | 0 | 2 |
| Top Executives | 11.10 | 13 | 8 | 5 | 8 | 4 | 0 | 0 | 0 | 0 | 0 | |
| Advertising, Marketing, Promotions, Public Rel. Occupations | 11.20 | 19 | 9 | 10 | 9 | 10 | 0 | 0 | 0 | 0 | 0 | (|
| Operations Specialties Managers | 11.30 | 29 | 11 | 18 | 10 | 16 | 1 | 1 | 0 | 1 | 0 | |
| Other Management Occupations | 11.90 | 73 | 38 | 35 | 33 | 31 | 1 | 0 | 4 | 3 | 0 | |
| Business & Financial Operations Occupations | 13 | 69 | 31 | 38 | 28 | 32 | 2 | 4 | 1 | 2 | 0 | |
| Business Operations Specialists | 13.10 | 33 | 13 | 20 | 11 | 16 | 1 | 3 | 1 | 1 | 0 | (|
| Financial Specialists | 13.20 | 36 | 18 | 18 | 17 | 16 | 1 | 1 | 0 | 1 | 0 | |
| Computer & Mathematical Occupations | 15 | 53 | 37 | 16 | 34 | 13 | 1 | 0 | 0 | 2 | 2 | |
| Computer Specialists | 15.10 | 51 | 37 | 14 | 34 | 11 | 1 | 0 | 0 | 2 | 2 | |
| Mathematical Scientists | 15.20 | 2 | 0 | 2 | 0 | 2 | 0 | 0 | 0 | 0 | 0 | |
| rchitecture & Engineering Occupations | 17 | 51 | 41 | 10 | 35 | 9 | 0 | 0 | 3 | 0 | 3 | |
| Architects, Surveyors, & Cartographers | 17.10 | 2 | 2 | 0 | 2 | 0 | 0 | 0 | 0 | 0 | 0 | |
| Engineers | 17.20 | 25 | 21 | 4 | 17 | 3 | 0 | 0 | 1 | 0 | 3 | |
| Drafters, Engineering, & Mapping Technicians | 17.30 | 24 | 18 | 6 | 16 | 6 | 0 | 0 | 2 | 0 | 0 | |
| ife, Physical, & Social Science Occupations | 19 | 21 | 13 | 8 | 12 | 7 | 0 | 0 | 0 | 1 | 1 | |
| Life Scientists | 19.10 | 1 | 1 | 0 | 0 | 0 | 0 | 0 | 0 | 0 | 1 | |
| Physical Scientists | 19.20 | 6 | 5 | 1 | 5 | 1 | 0 | 0 | 0 | 0 | 0 | |
| Social Scientists & Related Workers | 19.30 | 4 | 0 | 4 | 0 | 3 | 0 | 0 | 0 | 1 | 0 | |
| Life, Physical, & Social Science Technicians | 19.40 | 10 | 7 | 3 | 7 | 3 | 0 | 0 | 0 | 0 | 0 | |
| ommunity & Social Services Occupations | 21 | 28 | 6 | 22 | 2 | 17 | 3 | 1 | 1 | 4 | 0 | |
| Counselors, Social Workers, Other Cmmty./Soc. Svcs. Workers | 21.10 | 27 | 6 | 21 | 2 | 16 | 3 | 1 | 1 | 4 | 0 | |
| Religious Workers | 21.20 | 1 | 0 | 1 | 0 | 1 | 0 | 0 | 0 | 0 | 0 | |
| egal Occupations | 23 | 5 | 1 | 4 | 1 | 4 | 0 | 0 | 0 | 0 | 0 | |
| Lawyers, Judges, & Related Workers | 23.10 | 1 | 1 | 0 | 1 | 0 | 0 | 0 | 0 | 0 | 0 | |
| Legal Support Workers | 23.20 | 4 | 0 | 4 | 0 | 4 | 0 | 0 | 0 | 0 | 0 | |
| ducation, Training, & Library Occupations | 25 | 49 | 12 | 37 | 11 | 35 | 1 | 1 | 0 | 1 | 0 | |
| Postsecondary Teachers | 25.10 | 6 | 2 | 4 | 2 | 4 | 0 | 0 | 0 | 0 | 0 | |
| Primary, Secondary & Special Education Teachers | 25.20 | 11 | 4 | 7 | 3 | 7 | 1 | 0 | 0 | 0 | 0 | |
| Other Teachers & Instructors | 25.30 | 20 | 5 | 15 | 5 | 15 | 0 | 0 | 0 | 0 | 0 | |
| Librarians, Curators, & Archivists | 25.40 | 2 | 1 | 1 | 1 | 1 | 0 | 0 | 0 | 0 | 0 | |
| Other Education, Training, & Library Occupations | 25.90 | 10 | 0 | 10 | 0 | 8 | 0 | 1 | 0 | 1 | 0 | |

| Characteristics of Job Seekers | | | | | | | | Toll | and Coun | ty | | |
|--|-------------|----------------------|---------------|-----------------|---------------|-----------------|---------------|-----------------|------------------|--------------------|---------------|---------------|
| Occupation | SOC Code | Total Job Seekers | Total Male | Total Female | White Male | White Female | Black Male | Black Female | Hispanic Male | Hispanic Female | Other Male | Othei Fema |
| ts, Design, Entertainment, Sports, & Media Occupations | 27 | 24 | 8 | 16 | 8 | 13 | 0 | 0 | 0 | 2 | 0 | 1 |
| Art & Design Workers | 27.10 | 10 | 4 | 6 | 4 | 5 | 0 | 0 | 0 | 1 | 0 | (|
| Entertainers & Performers, Sports & Related Workers | 27.20 | 5 | 2 | 3 | 2 | 1 | 0 | 0 | 0 | 1 | 0 | |
| Media & Communication Workers | 27.30 | 7 | 1 | 6 | 1 | 6 | 0 | 0 | 0 | 0 | 0 | |
| Media & Communication Equipment Workers | 27.40 | 2 | 1 | 1 | 1 | 1 | 0 | 0 | 0 | 0 | 0 | |
| ealthcare Practitioners & Technical Occupations | 29 | 50 | 8 | 42 | 6 | 39 | 1 | 2 | 0 | 1 | 1 | |
| Health Diagnosing & Treating Practitioners | 29.10 | 23 | 4 | 19 | 3 | 18 | 0 | 0 | 0 | 1 | 1 | |
| Health Technologists & Technicians | 29.20 | 23 | 3 | 20 | 2 | 18 | 1 | 2 | 0 | 0 | 0 | |
| Other Healthcare Practitioners & Technical Occupations | 29.90 | 4 | 1 | 3 | 1 | 3 | 0 | 0 | 0 | 0 | 0 | |
| ealthcare Support Occupations | 31 | 63 | 3 | 60 | 3 | 45 | 0 | 9 | 0 | 6 | 0 | |
| Nursing, Psychiatric, & Home Health Aides | 31.10 | 29 | 2 | 27 | 2 | 18 | 0 | 7 | 0 | 2 | 0 | |
| Occupational & Physical Therapist Assistants & Aides | 31.20 | 1 | 0 | 1 | 0 | 1 | 0 | 0 | 0 | 0 | 0 | |
| Other Healthcare Support Occupations | 31.90 | 32 | 1 | 31 | 1 | 25 | 0 | 2 | 0 | 4 | 0 | |
| otective Service Occupations | 33 | 10 | 6 | 4 | 6 | 3 | 0 | 1 | 0 | 0 | 0 | |
| Law Enforcement Workers | 33.30 | 2 | 1 | 1 | 1 | 0 | 0 | 1 | 0 | 0 | 0 | |
| Other Protective Service Workers | 33.90 | 8 | 5 | 3 | 5 | 3 | 0 | 0 | 0 | 0 | 0 | |
| ood Preparation & Serving Related Occupations | 35 | 89 | 41 | 48 | 34 | 41 | 3 | 1 | 0 | 0 | 4 | |
| Supervisors of Food Preparation & Serving Workers | 35.10 | 18 | 10 | 8 | 8 | 6 | 0 | 0 | 0 | 0 | 2 | |
| Cooks & Food Preparation Workers | 35.20 | 37 | 22 | 15 | 19 | 14 | 3 | 0 | 0 | 0 | 0 | |
| Food & Beverage Serving Workers | 35.30 | 22 | 6 | 16 | 5 | 14 | 0 | 1 | 0 | 0 | 1 | |
| Other Food Preparation & Serving Related Workers | 35.90 | 12 | 3 | 9 | 2 | 7 | 0 | 0 | 0 | 0 | 1 | |
| uilding & Grounds Cleaning & Maintenance Occupations | 37 | 26 | 20 | 5 | 18 | 3 | 0 | 0 | 2 | 2 | 0 | |
| Building Cleaning & Pest Control Workers | 37.20 | 11 | 7 | 4 | 6 | 2 | 0 | 0 | 1 | 2 | 0 | |
| Grounds Maintenance Workers | 37.30 | 15 | 13 | 1 | 12 | 1 | 0 | 0 | 1 | 0 | 0 | |
| rsonal Care & Service Occupations | 39 | 25 | 8 | 17 | 6 | 15 | 1 | 1 | 1 | 1 | 0 | |
| Entertainment Attendants & Related Workers | 39.30 | 4 | 4 | 0 | 3 | 0 | 0 | 0 | 1 | 0 | 0 | |
| Personal Appearance Workers | 39.50 | 2 | 1 | 1 | 1 | 1 | 0 | 0 | 0 | 0 | 0 | |
| Transportation, Tourism, & Lodging Attendants | 39.60 | 1 | 1 | 0 | 1 | 0 | 0 | 0 | 0 | 0 | 0 | |
| Other Personal Care & Service Workers | 39.90 | 18 | 2 | 16 | 1 | 14 | 1 | 1 | 0 | 1 | 0 | |
| les & Related Occupations | 41 | 114 | 62 | 52 | 53 | 42 | 3 | 4 | 4 | 3 | 2 | |
| Supervisors of Sales Workers | 41.10 | 5 | 2 | 3 | 1 | 3 | 0 | 0 | 0 | 0 | 1 | |
| Retail Sales Workers | 41.20 | 52 | 18 | 34 | 15 | 27 | 1 | 2 | 1 | 2 | 1 | |
| Sales Representatives, Services | 41.30 | 29 | 18 | 11 | 15 | 9 | 2 | 2 | 1 | 0 | 0 | |
| Sales Representatives, Wholesale & Manufacturing | 41.40 | 16 | 14 | 2 | 14 | 1 | 0 | 0 | 0 | 1 | 0 | |
| Other Sales & Related Workers | 41.90 | 10 | 10 | 2 | 8 | 2 | 0 | 0 | 2 | 0 | 0 | |

| Characteristics of Job Seekers | | | | | | | | Toll | and Coun | ty | | |
|---|-------------|----------------------|---------------|-----------------|---------------|-----------------|---------------|-----------------|------------------|--------------------|---------------|------------|
| Occupation | SOC Code | Total Job Seekers | Total Male | Total Female | White Male | White Female | Black Male | Black Female | Hispanic Male | Hispanic Female | Other Male | Oth Fem |
| ffice & Administrative Support Occupations | 43 | 233 | 55 | 178 | 42 | 152 | 8 | 14 | 5 | 10 | 0 | |
| Supervisors of Office & Administrative Support Workers | 43.10 | 4 | 1 | 3 | 1 | 3 | 0 | 0 | 0 | 0 | 0 | |
| Financial Clerks | 43.30 | 25 | 5 | 20 | 4 | 18 | 1 | 1 | 0 | 1 | 0 | |
| Information & Record Clerks | 43.40 | 77 | 15 | 62 | 13 | 48 | 0 | 8 | 2 | 4 | 0 | |
| Material Recording, Scheduling, Dispatch/Distribution Workers | 43.50 | 41 | 27 | 14 | 20 | 12 | 6 | 1 | 1 | 1 | 0 | |
| Secretaries & Administrative Assistants | 43.60 | 44 | 0 | 44 | 0 | 38 | 0 | 3 | 0 | 3 | 0 | |
| Other Office & Administrative Support Workers | 43.90 | 40 | 6 | 34 | 3 | 32 | 1 | 1 | 2 | 1 | 0 | |
| rming, Fishing, & Forestry Occupations | 45 | 2 | 2 | 0 | 2 | 0 | 0 | 0 | 0 | 0 | 0 | |
| Agricultural Workers | 45.20 | 2 | 2 | 0 | 2 | 0 | 0 | 0 | 0 | 0 | 0 | |
| onstruction & Extraction Occupations | 47 | 173 | 170 | 3 | 159 | 3 | 3 | 0 | 7 | 0 | 1 | |
| Supervisors of Construction & Extraction Workers | 47.10 | 3 | 3 | 0 | 3 | 0 | 0 | 0 | 0 | 0 | 0 | |
| Construction Trades Workers | 47.20 | 136 | 134 | 2 | 125 | 2 | 2 | 0 | 6 | 0 | 1 | |
| Helpers, Construction Trades | 47.30 | 20 | 19 | 1 | 17 | 1 | 1 | 0 | 1 | 0 | 0 | |
| Other Construction & Related Workers | 47.40 | 13 | 13 | 0 | 13 | 0 | 0 | 0 | 0 | 0 | 0 | |
| Extraction Workers | 47.50 | 1 | 1 | 0 | 1 | 0 | 0 | 0 | 0 | 0 | 0 | |
| stallation, Maintenance, & Repair Occupations | 49 | 59 | 56 | 3 | 53 | 3 | 1 | 0 | 1 | 0 | 1 | |
| Supervisors of Installation, Maintenance, & Repair Workers | 49.10 | 2 | 2 | 0 | 1 | 0 | 0 | 0 | 1 | 0 | 0 | |
| Electrical & Electronic Equipment Mechanics, Installers | 49.20 | 6 | 5 | 1 | 5 | 1 | 0 | 0 | 0 | 0 | 0 | |
| Vehicle & Mobile Equipment Mechanics, Installers, Repairers | 49.30 | 16 | 16 | 0 | 16 | 0 | 0 | 0 | 0 | 0 | 0 | |
| Other Installation, Maintenance & Repair Occupations | 49.90 | 35 | 33 | 2 | 31 | 2 | 1 | 0 | 0 | 0 | 1 | |
| oduction Occupations | 51 | 93 | 76 | 17 | 64 | 16 | 1 | 0 | 8 | 1 | 3 | |
| Supervisors of Production Workers | 51.10 | 2 | 2 | 0 | 2 | 0 | 0 | 0 | 0 | 0 | 0 | |
| Assemblers & Fabricators | 51.20 | 9 | 6 | 3 | 6 | 2 | 0 | 0 | 0 | 1 | 0 | |
| Food Processing Workers | 51.30 | 2 | 2 | 0 | 2 | 0 | 0 | 0 | 0 | 0 | 0 | |
| Metal Workers & Plastic Workers | 51.40 | 42 | 39 | 3 | 34 | 3 | 0 | 0 | 4 | 0 | 1 | |
| Printing Workers | 51.50 | 7 | 6 | 1 | 5 | 1 | 0 | 0 | 0 | 0 | 1 | |
| Textile, Apparel, & Furnishings Workers | 51.60 | 3 | 1 | 2 | 1 | 2 | 0 | 0 | 0 | 0 | 0 | |
| Woodworkers | 51.70 | 3 | 3 | 0 | 3 | 0 | 0 | 0 | 0 | 0 | 0 | |
| Other Production Occupations | 51.90 | 25 | 17 | 8 | 11 | 8 | 1 | 0 | 4 | 0 | 1 | |
| ansportation & Material Moving Occupations | 53 | 184 | 104 | 80 | 91 | 72 | 7 | 3 | 5 | 4 | 1 | |
| Supervisors of Transportation & Material Moving Workers | 53.10 | 1 | 0 | 1 | 0 | 0 | 0 | 1 | 0 | 0 | 0 | |
| Motor Vehicle Operators | 53.30 | 132 | 62 | 70 | 55 | 63 | 5 | 2 | 1 | 4 | 1 | |
| Rail Transportation Workers | 53.40 | 1 | 1 | 0 | 1 | 0 | 0 | 0 | 0 | 0 | 0 | |
| Water Transportation Workers | 53.50 | 1 | 1 | 0 | 1 | 0 | 0 | 0 | 0 | 0 | 0 | |
| Other Transportation Workers | 53.60 | 10 | 8 | 2 | 8 | 2 | 0 | 0 | 0 | 0 | 0 | |
| Material Moving Workers | 53.70 | 36 | 29 | 7 | 23 | 7 | 2 | 0 | 4 | 0 | 0 | |

| Characteristics of Job Seekers | | | | | | | | Tolla | and Coun | ty | | | | |
|--|-------------|----------------------|---------------|-----------------|---------------|-----------------|-------------------------------------|-------|----------|----|---|---|--|--|
| Occupation | SOC Code | Total Job Seekers | Total Male | Total Female | White Male | White Female | Female Male Female Male Female Male | | | | | | | |
| Military Specific Occupations | 55 | 3 | 3 | 0 | 2 | 0 | 0 | 0 | 1 | 0 | 0 | 0 | | |
| Military Enlisted Tactical Operations & Air/Weapon | 55.30 | 3 | 3 | 0 | 2 | 0 | 0 | 0 | 1 | 0 | 0 | 0 | | |
| Unknown/Unclassifiable Occupations | 99 | 226 | 116 | 110 | 92 | 88 | 6 | 12 | 13 | 7 | 5 | 3 | | |
| Unknown/Unclassifiable Occupations | 99.90 | 226 | 116 | 110 | 92 | 88 | 6 | 12 | 13 | 7 | 5 | 3 | | |

| Characteristics of Job Seekers | | | | | | | | Wind | ham Cou | nty | | |
|---|-------------|----------------------|---------------|-----------------|---------------|-----------------|---------------|-----------------|------------------|--------------------|---------------|-----------------|
| Occupation | SOC Code | Total Job Seekers | Total Male | Total Female | White Male | White Female | Black Male | Black Female | Hispanic Male | Hispanic Female | Other Male | Other Female |
| Total - All Occupations | 00 | 3,700 | 1,908 | 1,790 | 1,275 | 1,201 | 100 | 72 | 496 | 504 | 37 | 13 |
| Management Occupations | 11 | 146 | 80 | 66 | 70 | 60 | 2 | 0 | 6 | 5 | 2 | 1 |
| Top Executives | 11.10 | 11 | 8 | 3 | 6 | 3 | 1 | 0 | 1 | 0 | 0 | 0 |
| Advertising, Marketing, Promotions, Public Rel. Occupations | 11.20 | 20 | 13 | 7 | 12 | 7 | 0 | 0 | 1 | 0 | 0 | 0 |
| Operations Specialties Managers | 11.30 | 37 | 18 | 19 | 15 | 18 | 1 | 0 | 1 | 1 | 1 | 0 |
| Other Management Occupations | 11.90 | 77 | 40 | 37 | 36 | 32 | 0 | 0 | 3 | 4 | 1 | 1 |
| Business & Financial Operations Occupations | 13 | 42 | 21 | 21 | 15 | 19 | 1 | 2 | 4 | 0 | 1 | 0 |
| Business Operations Specialists | 13.10 | 23 | 13 | 10 | 7 | 10 | 1 | 0 | 4 | 0 | 1 | 0 |
| Financial Specialists | 13.20 | 19 | 8 | 11 | 8 | 9 | 0 | 2 | 0 | 0 | 0 | 0 |
| Computer & Mathematical Occupations | 15 | 25 | 16 | 9 | 12 | 8 | 1 | 0 | 1 | 1 | 2 | 0 |
| Computer Specialists | 15.10 | 25 | 16 | 9 | 12 | 8 | 1 | 0 | 1 | 1 | 2 | 0 |
| Architecture & Engineering Occupations | 17 | 54 | 41 | 13 | 28 | 10 | 2 | 0 | 9 | 3 | 2 | 0 |
| Architects, Surveyors, & Cartographers | 17.10 | 4 | 3 | 1 | 2 | 0 | 0 | 0 | 1 | 1 | 0 | 0 |
| Engineers | 17.20 | 11 | 11 | 0 | 8 | 0 | 1 | 0 | 0 | 0 | 2 | 0 |
| Drafters, Engineering, & Mapping Technicians | 17.30 | 39 | 27 | 12 | 18 | 10 | 1 | 0 | 8 | 2 | 0 | 0 |
| Life, Physical, & Social Science Occupations | 19 | 17 | 11 | 6 | 10 | 5 | 0 | 1 | 1 | 0 | 0 | 0 |
| Life Scientists | 19.10 | 2 | 0 | 2 | 0 | 2 | 0 | 0 | 0 | 0 | 0 | 0 |
| Physical Scientists | 19.20 | 3 | 2 | 1 | 2 | 1 | 0 | 0 | 0 | 0 | 0 | 0 |
| Social Scientists & Related Workers | 19.30 | 3 | 1 | 2 | 1 | 1 | 0 | 1 | 0 | 0 | 0 | 0 |
| Life, Physical, & Social Science Technicians | 19.40 | 9 | 8 | 1 | 7 | 1 | 0 | 0 | 1 | 0 | 0 | 0 |
| Community & Social Services Occupations | 21 | 71 | 18 | 53 | 10 | 36 | 4 | 3 | 4 | 14 | 0 | 0 |
| Counselors, Social Workers, Other Cmmty./Soc. Svcs. Workers | 21.10 | 69 | 18 | 51 | 10 | 34 | 4 | 3 | 4 | 14 | 0 | 0 |
| Religious Workers | 21.20 | 2 | 0 | 2 | 0 | 2 | 0 | 0 | 0 | 0 | 0 | 0 |
| Legal Occupations | 23 | 6 | 1 | 5 | 1 | 5 | 0 | 0 | 0 | 0 | 0 | 0 |
| Lawyers, Judges, & Related Workers | 23.10 | 2 | 1 | 1 | 1 | 1 | 0 | 0 | 0 | 0 | 0 | 0 |
| Legal Support Workers | 23.20 | 4 | 0 | 4 | 0 | 4 | 0 | 0 | 0 | 0 | 0 | 0 |
| Education, Training, & Library Occupations | 25 | 61 | 18 | 43 | 11 | 30 | 0 | 1 | 5 | 10 | 2 | 2 |
| Postsecondary Teachers | 25.10 | 6 | 2 | 4 | 1 | 3 | 0 | 0 | 0 | 1 | 1 | 0 |
| Primary, Secondary & Special Education Teachers | 25.20 | 9 | 1 | 8 | 0 | 7 | 0 | 0 | 0 | 1 | 1 | 0 |
| Other Teachers & Instructors | 25.30 | 18 | 6 | 12 | 4 | 10 | 0 | 1 | 2 | 1 | 0 | 0 |
| Librarians, Curators, & Archivists | 25.40 | 1 | 1 | 0 | 1 | 0 | 0 | 0 | 0 | 0 | 0 | 0 |
| Other Education, Training, & Library Occupations | 25.90 | 27 | 8 | 19 | 5 | 10 | 0 | 0 | 3 | 7 | 0 | 2 |

| Characteristics of Job Seekers | | | | | | | | Wind | lham Cou | nty | | |
|---|-------------|----------------------|---------------|-----------------|---------------|-----------------|---------------|-----------------|------------------|--------------------|---------------|--------------|
| Occupation | SOC Code | Total Job Seekers | Total Male | Total Female | White Male | White Female | Black Male | Black Female | Hispanic Male | Hispanic Female | Other Male | Othe Fema |
| Arts, Design, Entertainment, Sports, & Media Occupations | 27 | 32 | 16 | 16 | 11 | 12 | 1 | 0 | 3 | 4 | 1 | (|
| Art & Design Workers | 27.10 | 12 | 6 | 6 | 4 | 5 | 0 | 0 | 1 | 1 | 1 | (|
| Entertainers & Performers, Sports & Related Workers | 27.20 | 11 | 6 | 5 | 3 | 4 | 1 | 0 | 2 | 1 | 0 | (|
| Media & Communication Workers | 27.30 | 7 | 2 | 5 | 2 | 3 | 0 | 0 | 0 | 2 | 0 | (|
| Media & Communication Equipment Workers | 27.40 | 2 | 2 | 0 | 2 | 0 | 0 | 0 | 0 | 0 | 0 | (|
| Healthcare Practitioners & Technical Occupations | 29 | 57 | 12 | 44 | 8 | 37 | 0 | 3 | 4 | 4 | 0 | (|
| Health Diagnosing & Treating Practitioners | 29.10 | 23 | 5 | 18 | 2 | 15 | 0 | 0 | 3 | 3 | 0 | (|
| Health Technologists & Technicians | 29.20 | 27 | 3 | 23 | 3 | 19 | 0 | 3 | 0 | 1 | 0 | (|
| Other Healthcare Practitioners & Technical Occupations | 29.90 | 7 | 4 | 3 | 3 | 3 | 0 | 0 | 1 | 0 | 0 | (|
| Healthcare Support Occupations | 31 | 154 | 18 | 136 | 14 | 92 | 0 | 11 | 4 | 32 | 0 | 1 |
| Nursing, Psychiatric, & Home Health Aides | 31.10 | 98 | 9 | 89 | 6 | 57 | 0 | 10 | 3 | 21 | 0 | 1 |
| Occupational & Physical Therapist Assistants & Aides | 31.20 | 5 | 2 | 3 | 2 | 1 | 0 | 1 | 0 | 1 | 0 | (|
| Other Healthcare Support Occupations | 31.90 | 51 | 7 | 44 | 6 | 34 | 0 | 0 | 1 | 10 | 0 | (|
| Protective Service Occupations | 33 | 36 | 27 | 9 | 22 | 5 | 1 | 2 | 4 | 2 | 0 | (|
| First-Line Supervisors/Mgrs. of Protective Service Workers | 33.10 | 1 | 1 | 0 | 1 | 0 | 0 | 0 | 0 | 0 | 0 | (|
| Fire Fighting & Prevention Workers | 33.20 | 2 | 2 | 0 | 2 | 0 | 0 | 0 | 0 | 0 | 0 | (|
| Law Enforcement Workers | 33.30 | 10 | 8 | 2 | 6 | 1 | 0 | 1 | 2 | 0 | 0 | (|
| Other Protective Service Workers | 33.90 | 23 | 16 | 7 | 13 | 4 | 1 | 1 | 2 | 2 | 0 | (|
| Food Preparation & Serving Related Occupations | 35 | 228 | 108 | 120 | 54 | 91 | 8 | 3 | 43 | 25 | 3 | |
| Supervisors of Food Preparation & Serving Workers | 35.10 | 23 | 15 | 8 | 11 | 7 | 1 | 0 | 3 | 1 | 0 | C |
| Cooks & Food Preparation Workers | 35.20 | 91 | 54 | 37 | 25 | 25 | 5 | 2 | 22 | 9 | 2 | - |
| Food & Beverage Serving Workers | 35.30 | 73 | 16 | 57 | 11 | 45 | 0 | 1 | 4 | 11 | 1 | (|
| Other Food Preparation & Serving Related Workers | 35.90 | 41 | 23 | 18 | 7 | 14 | 2 | 0 | 14 | 4 | 0 | (|
| Building & Grounds Cleaning & Maintenance Occupations | 37 | 100 | 53 | 47 | 28 | 31 | 2 | 1 | 23 | 15 | 0 | (|
| Supervisors of Bldg./Grounds Cleaning & Maintenance Workers | 37.10 | 5 | 3 | 2 | 3 | 2 | 0 | 0 | 0 | 0 | 0 | (|
| Building Cleaning & Pest Control Workers | 37.20 | 59 | 19 | 40 | 8 | 27 | 0 | 0 | 11 | 13 | 0 | (|
| Grounds Maintenance Workers | 37.30 | 36 | 31 | 5 | 17 | 2 | 2 | 1 | 12 | 2 | 0 | (|
| Personal Care & Service Occupations | 39 | 98 | 20 | 78 | 11 | 56 | 1 | 2 | 8 | 20 | 0 | (|
| Supervisors of Personal Care & Service Workers | 39.10 | 1 | 1 | 0 | 0 | 0 | 0 | 0 | 1 | 0 | 0 | (|
| Animal Care & Service Workers | 39.20 | 7 | 1 | 6 | 0 | 6 | 1 | 0 | 0 | 0 | 0 | (|
| Entertainment Attendants & Related Workers | 39.30 | 6 | 3 | 3 | 3 | 3 | 0 | 0 | 0 | 0 | 0 | (|
| Personal Appearance Workers | 39.50 | 11 | 3 | 8 | 0 | 4 | 0 | 1 | 3 | 3 | 0 | (|
| Transportation, Tourism, & Lodging Attendants | 39.60 | 1 | 1 | 0 | 0 | 0 | 0 | 0 | 1 | 0 | 0 | (|
| Other Personal Care & Service Workers | 39.90 | 72 | 11 | 61 | 8 | 43 | 0 | 1 | 3 | 17 | 0 | (|

| Characteristics of Job Seekers | | | | | | | | Wind | ham Cou | nty | | |
|---|-------------|----------------------|---------------|-----------------|---------------|-----------------|---------------|-----------------|------------------|--------------------|---------------|--------------|
| Occupation | SOC Code | Total Job Seekers | Total Male | Total Female | White Male | White Female | Black Male | Black Female | Hispanic Male | Hispanic Female | Other Male | Othe Fema |
| Sales & Related Occupations | 41 | 211 | 72 | 139 | 51 | 89 | 4 | 4 | 14 | 44 | 3 | |
| Supervisors of Sales Workers | 41.10 | 5 | 4 | 1 | 2 | 1 | 0 | 0 | 2 | 0 | 0 | |
| Retail Sales Workers | 41.20 | 167 | 40 | 127 | 27 | 77 | 2 | 4 | 8 | 44 | 3 | |
| Sales Representatives, Services | 41.30 | 17 | 12 | 5 | 9 | 5 | 2 | 0 | 1 | 0 | 0 | (|
| Sales Representatives, Wholesale & Manufacturing | 41.40 | 14 | 10 | 4 | 9 | 4 | 0 | 0 | 1 | 0 | 0 | |
| Other Sales & Related Workers | 41.90 | 8 | 6 | 2 | 4 | 2 | 0 | 0 | 2 | 0 | 0 | (|
| Office & Administrative Support Occupations | 43 | 439 | 143 | 296 | 87 | 218 | 10 | 11 | 43 | 67 | 3 | (|
| Supervisors of Office & Administrative Support Workers | 43.10 | 9 | 0 | 9 | 0 | 7 | 0 | 1 | 0 | 1 | 0 | (|
| Financial Clerks | 43.30 | 43 | 6 | 37 | 3 | 28 | 1 | 0 | 1 | 9 | 1 | (|
| Information & Record Clerks | 43.40 | 139 | 35 | 104 | 25 | 78 | 3 | 5 | 6 | 21 | 1 | (|
| Material Recording, Scheduling, Dispatch/Distribution Workers | 43.50 | 138 | 90 | 48 | 51 | 28 | 6 | 3 | 32 | 17 | 1 | (|
| Secretaries & Administrative Assistants | 43.60 | 55 | 4 | 51 | 3 | 41 | 0 | 0 | 1 | 10 | 0 | C |
| Other Office & Administrative Support Workers | 43.90 | 55 | 8 | 47 | 5 | 36 | 0 | 2 | 3 | 9 | 0 | (|
| Farming, Fishing, & Forestry Occupations | 45 | 27 | 16 | 11 | 3 | 4 | 0 | 0 | 13 | 7 | 0 | (|
| Agricultural Workers | 45.20 | 25 | 15 | 10 | 3 | 3 | 0 | 0 | 12 | 7 | 0 | (|
| Fishing & Hunting Workers | 45.30 | 1 | 1 | 0 | 0 | 0 | 0 | 0 | 1 | 0 | 0 | (|
| Forest, Conservation, & Logging Workers | 45.40 | 1 | 0 | 1 | 0 | 1 | 0 | 0 | 0 | 0 | 0 | (|
| Construction & Extraction Occupations | 47 | 251 | 237 | 14 | 206 | 11 | 4 | 1 | 25 | 2 | 2 | (|
| Supervisors of Construction & Extraction Workers | 47.10 | 7 | 6 | 1 | 6 | 1 | 0 | 0 | 0 | 0 | 0 | (|
| Construction Trades Workers | 47.20 | 190 | 178 | 12 | 155 | 9 | 3 | 1 | 18 | 2 | 2 | (|
| Helpers, Construction Trades | 47.30 | 27 | 26 | 1 | 19 | 1 | 1 | 0 | 6 | 0 | 0 | (|
| Other Construction & Related Workers | 47.40 | 26 | 26 | 0 | 25 | 0 | 0 | 0 | 1 | 0 | 0 | (|
| Extraction Workers | 47.50 | 1 | 1 | 0 | 1 | 0 | 0 | 0 | 0 | 0 | 0 | (|
| Installation, Maintenance, & Repair Occupations | 49 | 118 | 114 | 4 | 76 | 1 | 6 | 0 | 29 | 3 | 3 | (|
| Supervisors of Installation, Maintenance, & Repair Workers | 49.10 | 1 | 1 | 0 | 1 | 0 | 0 | 0 | 0 | 0 | 0 | (|
| Electrical & Electronic Equipment Mechanics, Installers | 49.20 | 9 | 9 | 0 | 6 | 0 | 2 | 0 | 0 | 0 | 1 | (|
| Vehicle & Mobile Equipment Mechanics, Installers, Repairers | 49.30 | 37 | 35 | 2 | 24 | 1 | 0 | 0 | 10 | 1 | 1 | (|
| Other Installation, Maintenance & Repair Occupations | 49.90 | 71 | 69 | 2 | 45 | 0 | 4 | 0 | 19 | 2 | 1 | (|
| Production Occupations | 51 | 249 | 186 | 63 | 140 | 39 | 7 | 1 | 34 | 22 | 5 | |
| Supervisors of Production Workers | 51.10 | 5 | 5 | 0 | 3 | 0 | 0 | 0 | 2 | 0 | 0 | (|
| Assemblers & Fabricators | 51.20 | 29 | 21 | 8 | 16 | 6 | 2 | 0 | 2 | 2 | 1 | (|
| Food Processing Workers | 51.30 | 11 | 4 | 7 | 3 | 5 | 0 | 0 | 1 | 1 | 0 | |
| Metal Workers & Plastic Workers | 51.40 | 93 | 82 | 11 | 67 | 6 | 2 | 0 | 12 | 5 | 1 | (|
| Printing Workers | 51.50 | 4 | 3 | 1 | 3 | 0 | 0 | 1 | 0 | 0 | 0 | (|
| Textile, Apparel, & Furnishings Workers | 51.60 | 11 | 4 | 7 | 2 | 1 | 0 | 0 | 2 | 6 | 0 | |
| Woodworkers | 51.70 | 6 | 6 | 0 | 6 | 0 | 0 | 0 | 0 | 0 | 0 | (|
| Plant & System Operators | 51.80 | 3 | 3 | 0 | 1 | 0 | 1 | 0 | 1 | 0 | 0 | (|
| Other Production Occupations | 51.90 | 86 | 58 | 28 | 39 | 20 | 2 | 0 | 14 | 8 | 3 | C |

Connecticut Data for Affirmative Action Plans ~ 2nd Quarter 2017

Connecticut Department of Labor - Office of Research ~ Labor Market Information

| Characteristics of Job Seekers | | | | | | | | Windham County | | | | | | |
|---|-------------|----------------------|---------------|-----------------|---------------|-----------------|---------------|-----------------|------------------|--------------------|---------------|-----------------|--|--|
| Occupation | SOC Code | Total Job Seekers | Total Male | Total Female | White Male | White Female | Black Male | Black Female | Hispanic Male | Hispanic Female | Other Male | Other Female | | |
| Transportation & Material Moving Occupations | 53 | 311 | 230 | 80 | 154 | 49 | 6 | 2 | 68 | 28 | 2 | 1 | | |
| Supervisors of Transportation & Material Moving Workers | 53.10 | 2 | 2 | 0 | 1 | 0 | 0 | 0 | 1 | 0 | 0 | 0 | | |
| Motor Vehicle Operators | 53.30 | 157 | 111 | 46 | 79 | 28 | 2 | 1 | 28 | 16 | 2 | 1 | | |
| Other Transportation Workers | 53.60 | 10 | 8 | 2 | 7 | 2 | 0 | 0 | 1 | 0 | 0 | 0 | | |
| Material Moving Workers | 53.70 | 141 | 108 | 32 | 67 | 19 | 4 | 1 | 37 | 12 | 0 | 0 | | |
| Military Specific Occupations | 55 | 5 | 5 | 0 | 4 | 0 | 0 | 0 | 0 | 0 | 1 | 0 | | |
| Military Enlisted Tactical Operations & Air/Weapon | 55.30 | 5 | 5 | 0 | 4 | 0 | 0 | 0 | 0 | 0 | 1 | 0 | | |
| Unknown/Unclassifiable Occupations | 99 | 962 | 445 | 517 | 249 | 293 | 40 | 24 | 151 | 196 | 5 | 4 | | |
| Unknown/Unclassifiable Occupations | 99.90 | 962 | 445 | 517 | 249 | 293 | 40 | 24 | 151 | 196 | 5 | 4 | | |